

Investment objective

To achieve long-term capital growth

Key facts

£19.1 million Fund size 24 January 2014 Launch date Launch price 100p

IA sector and benchmark **Mixed Investment**

40-85% Shares

Base currency Sterling Valuation point Noon

B Shares (Retail)

Price at 28 February 2025 191.97p £1.000 Minimum investment Minimum top-up £500 Minimum regular savings £100 Investment management fee 0.75% 2.00% Initial charge Total expense ratio 1.60%

ACD admin charge 0.25% Ex-dividend date 1 August

Income distribution date 30 September

OEIC sub-fund Structure 31 July Year end

B SEDOL code **BG6LVX8** B ISIN code GB00BG6LVX82

BROMPTO

28 February 2025

EF Brompton Global Growth Fund

An EF Brompton Multi-Manager OEIC sub-fund

Fund manager's commentary



Gill Lakin Fund manager

Global equities fell 1.89% in sterling on trade war fears, with US stocks even weaker, down 2.61%. US technology stocks fell 4.67% in sterling and Polar Capital Global Technology was the EF Brompton Global Growth Fund's weakest holding, down 7.81%. The iShares S&P 500 Equal Weight exchange-traded fund (ETF) outperformed, however, falling only 1.97% because of its relatively-modest technology weighting. The Bank of England cut Bank Rate by a quarter percentage point to 4.5%. UK government bonds and global bonds rose 0.94% and 0.09% in sterling respectively. Within the portfolio, the sterling-hedged Pimco Global Low Duration Real Return holding and TwentyFour Dynamic Bond rose 1.16% and 1.14% respectively. UK stocks outperformed, up 1.43%, but smaller companies, which are more exposed to domestic trends, fell 4.14%. The iShares FTSE 100 ETF, which holds London's largest stocks, rose 1.98% but Artemis UK Special Situations and Man Income, which hold small and medium-sized companies, were weaker, up 0.05% and 0.93% respectively. Stocks in Europe excluding the UK also outperformed, rising 2.37% in sterling as investors warmed to the European Central Bank's forecast of benign inflation. Lightman European, which takes a value approach, rose 1.83%. The iShares MSCI EMU ETF, which tracks the eurozone's largest stocks, was added. Equities in emerging markets and Asia excluding Japan fell 0.82% and 0.28% respectively in sterling. Within the portfolio, Man Asia (ex Japan) Equity rose 4.48% but Mobius Investment Trust fell 6.10%. The EF Brompton Global Growth Fund fell 0.84% in February while the sector fell 1.21%.

Financial data source: LSEG Data & Analytics 28 February 2025 † B Acc shares

Portfolio breakdown *

UK fixed income

TwentyFour Dynamic Bond Schroder Strategic Credit

Global fixed income Pimco Global Low Duration Real Return (£-hedged)

Alternative

Man UK Absolute Value

UK equity iShares FTSE 100 Fidelity Index UK Man Income Artemis UK Special Situations

US equity iShares Core S&P 500 iShares S&P 500 Equal Weight

Europe ex-UK equity

Lightman European iShares MSCI EMU

Japanese equity

Comgest Growth Japan

Pacific ex-Japan equity

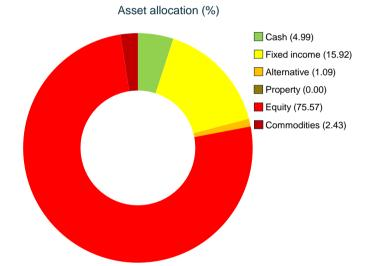
Man Asia (ex Japan) Equity Prusik Asian Equity Income

Emerging market equity
Redwheel Next Generation Emerging
Markets Equity
Mobius Investment Trust

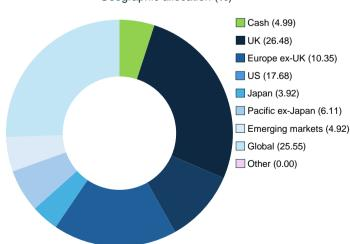
Global equity iShares Core MSCI World Dimensional Global Targeted Value Polar Capital Global Insurance ClearBridge Global Infrastructure Income Polar Capital Global Technology

Commodity

iShares Physical Gold







^{*} excluding cash and cash equivalents





Investment policy

The Fund will typically invest a minimum of 80% of its net asset value in collective investment schemes, exchange traded funds, unregulated collective investment schemes, and may also include transferable securities (including investment trusts and similar instruments), money-market instruments, fixed income instruments, deposits and foreign exchange contracts.

It is expected that exposure to equity markets will typically range from a minimum of 40% to a maximum of 85% of the total Fund, with the aim of achieving the Fund's objective. However, investments will not be confined by industrial, economic or geographical sector.

The Fund may also hold, on a temporary basis, all or part of its assets in cash or other ancillary liquid assets.

The Fund may utilise derivatives for the purposes of efficient portfolio management (typically hedging, including investing in hedged share classes, which attempts to mitigate against falls in the value of the Fund's assets and the effects of changes in currency exchange rates against the Fund's base currency, which is pounds sterling).

The Fund's benchmark is IA Mixed Investment 40-85% Shares. This represents a comparator benchmark because the Fund's performance can be compared to funds which also sit within this industry sector.

For further information please visit our website at www.bromptonam.com

DYNAMIC 6

Dynamic Planner risk ratings are independently calculated by Distribution Technology, whose scale ranges from '1 – lowest risk' to '10 – highest risk'. Brompton Asset Management does not influence or control these ratings or the methodology used to assess risk. Brompton cannot, therefore, guarantee their accuracy or that these risk ratings will not change.

BROMPTON ASSET MANAGEMENT

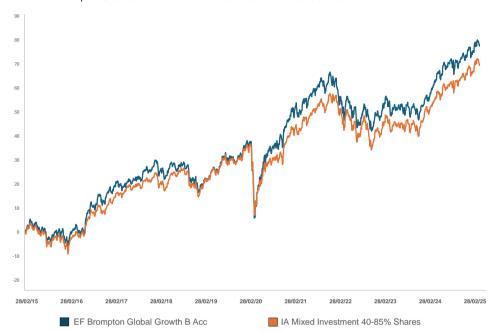
EF Brompton Global Growth Fund (continued)

An EF Brompton Multi-Manager OEIC sub-fund

Performance

Percentage growth, 28 February 2015 to 28 February 2025

EF Brompton Global Growth B Acc v IA Mixed Investment 40-85% Shares



Source: LSEG Lipper, NAV-NAV, sterling, net income reinvested Past performance is not an indicator of future performance

Discrete period performance (%)	Year to 28 Feb 2025	Year to 29 Feb 2024	Year to 28 Feb 2023	Year to 28 Feb 2022	Year to 28 Feb 2021	Year to 29 Feb 2020	Year to 28 Feb 2019
EF Brompton Global Growth B Acc	10.07	5.76	0.75	1.46	16.61	5.55	-4.24
IA Mixed Investment 40-85% Shares	9.82	6.26	-1.13	4.30	10.65	5.15	-0.03
Quartile ranking	2	3	2	4	1	2	4

Cumulative performance (%) to 28 February 2025	1 month	3 months	1 year	3 years	5 years	10 years	Since launch
EF Brompton Global Growth B Acc	-0.84	1.12	10.07	17.29	38.77	77.50	91.97
IA Mixed Investment 40-85% Shares	-1.21	0.92	9.82	15.38	33.15	69.39	85.37
Quartile ranking	2	2	2	2	2	2	2

Source: LSEG Lipper, NAV-NAV, sterling, net income reinvested 1st quartile means the fund is ranked in the top 25% of funds in its sector

Important Information

For full details of the fund and its risks please refer to the prospectus or Key Investor Information and Supplementary Information Document, which can be found on the Brompton Asset Management website, www.bromptonam.com. The value of assets and income generated from them may fall as well as rise. Investors may not get a steady income flow and, on disposal, may not receive all their capital back

Past performance is not an indicator of future performance.

Brompton is not authorised to give investment advice. Please obtain professional advice before making an investment decision. Issued by Brompton Asset Management Ltd, which is a limited company registered in England and Wales under registered number 06866020 and is authorised and regulated by the Financial Conduct Authority. Registered office: 1 Knightsbridge Green, London, SW1X 7QA. WAY Fund Managers Limited is the authorised corporate director (ACD) of the EF Brompton Multi-Manager Fund range and is authorised and regulated by the Financial Conduct Authority. Registered office: Cedar House, 3 Cedar Park, Cobham Road, Wimborne, Dorset, BH21