

£11.8 million

8 April 2014

Mixed Investment

0-35% Shares

100p

Sterling

125.17p

£1,000

£500

£100

2%

1.68%

123.37p

£100,000

£10,000

1.93%

0.25%

1 August

31 July

BG6LVN8

BG6LVP0

30 September **OEIC** sub-fund

GB00BG6LVN84

GB00BG6LVP09

Noon

Investment objective

To achieve modest growth

IA sector and Benchmark

Key facts

Fund size

Launch date

Launch price

Base currency

Valuation point

B Shares (Retail)

Price at 30/04/20

Minimum top-up

Total expense ratio

Price at 30/04/20

Minimum top-up

Total expense ratio

ACD admin charge

Income distribution date

Ex-dividend date

B SEDOL code

I SEDOL code

B ISIN code

I ISIN code

Structure

Year end

Minimum investment

I Shares (Institutional)

Investment management fee 1%

Initial charge

Minimum investment

Minimum regular savings

Investment management fee 0.75%

EF Brompton Global Conservative Fund

An EF Brompton Multi-Manager OEIC sub-fund



Gill Lakin Fund manager

Fund manager's commentary

Risky assets rose as investors responded to Covid-19 policy responses from central banks and governments and signs that restrictions may ease in some countries. All but one of the EF Brompton Global Conservative Fund holdings posted gains. Global equities rose 8.88% in sterling. Among the global equity investments, the Polar Capital holdings, Healthcare Opportunities and Global Technology, outperformed, up 19.45% and 13.52% respectively, but Legg Mason Global Infrastructure lagged, up 7.09%. All UK equity holdings outperformed the 3.36% rise in UK equities. Chelverton UK Equity Growth, which has a small-cap focus, did best, rising 14.95%, while Majedie UK Focus gained 11.87% and 9.64%. Tokyo equities lagged, up 3.56% in sterling, but T Rowe Price Japanese Equity, the portfolio's sole Japanese holding, out- performed, gaining 9.99%. Of the alternative holdings, 3i Infrastructure and Trojan did best, rising 5.05% and 4.95% respectively. Sterling corporate and high-yield bonds and UK government bonds gained 6.29%, 4.63% and 3.15% respectively but global bonds rose only 0.23% in sterling, with returns held back as the euro and dollar fell 1.87% and 1.70% respectively against the pound. Within the portfolio, the sterling-hedged RWC Asia Convertibles holding and TwentyFour Dynamic Bond rose 4.99% and 3.52% respectively but the iShares \$ Treasury Bond 1-3 Years exchange-traded fund fell 1.05%. The recently- added iShares Physical Gold exchange-traded commodity holding, purchased because rising government debt may favour nil-yielding gold, gained 4.02%. The EF Brompton Global Conservative Fund rose 5.53%† in April while the sector rose 4.13%.

Portfolio breakdown *

Financial data source: Refinitiv 30 April 2020. † B Acc shares

UK fixed income

Henderson Fixed Interest Monthly Income Artemis Strategic Bond Schroder Strategic Credit

Global fixed income

iShares \$ Treasury Bond 1-3 Yrs TwentyFour Dynamic Bond Legal & General Global Inflation Linked Bond (£-hedged) Royal London Short Duration Global High Yield Bond

Vanguard Global Bond (£-hedged)

RWC Asia Convertibles (£-hedged) Alternative

3i Infrastructure

Trojan

Man GLG UK Absolute Value BlackRock European Absolute Alpha

UK equity

Man GLG UK Income Liontrust Special Situations Majedie UK Focus Vanguard FTSE 250 Chelverton UK Equity Growth Europe ex-UK

BlackRock European Dynamic

US equity

iShares Core S&P 500

Japanese equity

Rowe Price Japanese Equity Pacific ex-Japan equity Fidelity Asian Special Situations

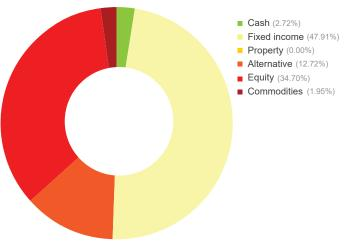
Global equity Fundsmith Equity

Legg Mason Global Infrastructure Polar Capital Global Technology Polar Capital Healthcare Opportunities

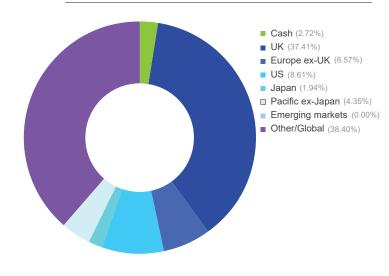
Commodities

iShares Physical Gold

Asset allocation



Geographic allocation



^{*} excluding cash



Investment policy

The Fund will typically invest a minimum of 80% of its net asset value in collective investment schemes, exchange traded funds, unregulated collective investment schemes, and may also include transferable securities (including investment trusts and similar instruments), money-market instruments, fixed income instruments, deposits and foreign exchange contracts.

It is expected that no more than 35% of the total Fund will have exposure to equity markets, with the remainder of the portfolio providing exposure to assets such as alternatives, commodities, property, cash, cash equivalents and fixed income investments, in order to maintain its conservative risk profile. However, investments will not be confined by industrial, economic or geographical sector.

The Fund may also hold, on a temporary basis, all or part of its assets in cash or other ancillary liquid assets.

The Fund may utilise derivatives for the purposes of efficient portfolio management (typically hedging, including investing in hedged share classes, which attempts to mitigate against falls in the value of the Fund's assets and the effects of changes in currency exchange rates against the Fund's base currency, which is pounds sterling).

The Fund's benchmark is IA Mixed Investment 0-35% Shares. This represents a comparator benchmark because the Fund's performance can be compared to funds which also sit within this industry sector.

For further information please visit our website at www.bromptonam.com



Dynamic Planner risk ratings are independently calculated by Distribution Technology, whose scale ranges from '1 – lowest risk' to '10 – highest risk'. Brompton Asset Management does not influence or control these ratings or the methodology used to assess risk. Brompton cannot, therefore, guarantee their accuracy or that these risk ratings will not change.

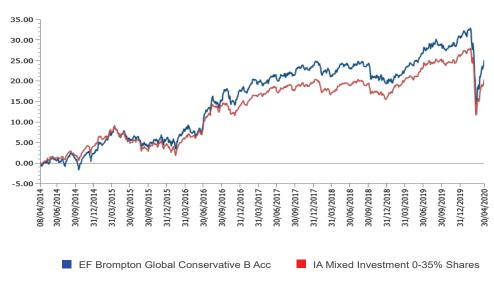
EF Brompton Global Conservative Fund (continued)

An EF Brompton Multi-Manager OEIC sub-fund

Performance

Percentage growth, 8 April 2014 to 30 April 2020

EF Brompton Global Conservative B Acc v IA Mixed Investment 0-35% Shares since launch



Source: Lipper, NAV-NAV, sterling, net income reinvested Past performance is not an indicator of future performance

Discrete period performance (%)	Year to 30 Apr 2020	Year to 30 Apr 2019	Year to 30 Apr 2018	Year to 30 Apr 2017	Year to 30 Apr 2016
EF Brompton Global Conservative B Acc	0.64	1.26	2.94	10.91	0.20
IA Mixed Investment 0-35% Shares	-0.63	2.21	1.59	9.61	-0.68
Quartile ranking	2	4	1	2	2

Cumulative performance (%) to 30 April 2020	1 month	3 months	6 months	12 months	Since launch
EF Brompton Global Conservative B Acc	5.53	-4.58	-2.12	0.64	25.17
IA Mixed Investment 0-35% Shares	4.13	-5.06	-3.19	-0.63	20.43
Quartile ranking	1	2	2	2	2

Source: Lipper, NAV-NAV, sterling, net income reinvested 1st quartile means the fund is ranked in the top 25% of funds in its sector

Important information

For full details of the fund and its risks please refer to the prospectus or Key Investor Information and Supplementary Information Document, which can be found on the Brompton Asset Management website, www.bromptonam.com. The value of assets and income generated from them may fall as well as rise. Investors may not get a steady income flow and, on disposal, may not receive all their capital back.

Past performance is not an indicator of future performance.

Brompton is not authorised to give investment advice. Please obtain professional advice before making an investment decision. Issued by Brompton Asset Management LLP, which is a limited liability partnership registered in England and Wales under registered number OC349309 and is authorised and regulated by the Financial Conduct Authority. Registered office: 1 Knightsbridge Green, London, SW1X 7QA. WAY Fund Managers Limited is the authorised corporate director (ACD) of the EF Brompton Multi-Manager Fund range and is authorised and regulated by the Financial Conduct Authority. Registered office: Cedar House, 3 Cedar Park, Cobham Road, Wimborne, Dorset BH21 7SB.