

EF Brompton Global Equity Fund

An EF Brompton Multi-Manager OEIC sub-fund



Gill Lakin Fund manager

Fund manager's commentary

Global equities fell 3.48% in sterling, with greater falls in some overseas markets masked by sterling weakness against the dollar. Rising inflation, monetary tightening and slowing economic growth hurt investor sentiment. US technology stocks and global growth stocks more broadly underperformed, falling 8.93% and 6.83% respectively in sterling. Within the EF Brompton Global Equity Fund, Polar Capital Global Technology fell 9.87%. Equities in Europe excluding the UK fell 1.65% in sterling but BlackRock European Dynamic and Martin Currie Unconstrained fell 7.89% and 7.35% respectively because of their growth-stock bias. In Japan, where equities fell 4.11% in sterling, Lindsell Train Japanese Equity, down 1.63%, outperformed but Baillie Gifford Japanese Smaller Companies fell 8.87%. The dollar strengthened 4.87% against sterling as the Federal Reserve remained hawkish while oil rose 10.07% in sterling as the Russo-Ukrainian war exacerbated undersupply. The Xtrackers MSCI World Health Care exchange-traded fund (ETF), unchanged, and BlackRock Natural Resources Growth & Income, down 0.23%, were relatively defensive but, although gold proved a safe haven, with bullion rising 2.66% in sterling, the iShares Gold Producers ETF fell 3.07%. UK equities outperformed, rising 1.00% because of the London market's energy-sector bias, but smaller stocks fell 1.72%. Of the portfolio's two UK holdings, Man GLG Income rose 0.03% while Artemis UK Special Situations fell 2.45%. In Asia excluding Japan, where equities fell 0.54% in sterling, Baillie Gifford Pacific outperformed, rising 0.27%, but Schroder Asian Total

Financial data source: Refinitiv 30 April 2022 † B Acc shares

Investment objective

To achieve longer-term capital growth by investing in markets in both the UK and overseas.

Key facts

Fund size £15.0 million
Launch date 23 May 2013
Launch price 100p
IA sector and benchmark Base currency Sterling
Valuation point Noon

B Shares (Retail)

 Price at 30/4/22
 215.02p

 Minimum investment
 £1,000

 Minimum top-up
 £500

 Minimum regular savings
 £100

 Investment management fee
 0.75%

 Initial charge
 2%

 Total expense ratio
 1.55%

I Shares (Institutional)

 Price at 30/4/22
 213.09p

 Minimum investment
 £100,000

 Minimum top-up
 £10,000

 Investment management fee
 1%

 Total expense ratio
 1.80%

ACD admin charge 0.25% Ex-dividend date 1 August Income distribution date 30 September **OEIC** sub-fund Structure 31 July Year end B SEDOL code **B6Y1P94** B ISIN code GB00B6Y1P942 I SEDOL code **B7KKN09** GB00B7KKN090 I ISIN code

Portfolio breakdown *

Property

TR Property

UK equity

Man GLG Income Artemis UK Special Situations

Europe ex-UK equity

Martin Currie European Unconstrained BlackRock European Dynamic Janus Henderson European Smaller Companies

US equity

iShares Core S&P 500 SPDR S&P 500

Japanese equity

Lindsell Train Japanese Equity Baillie Gifford Japanese Smaller Companies

Pacific ex-Japan equity

Matthews Asia ex Japan Dividend Baillie Gifford Pacific Schroder Asian Total Return

Emerging market equity

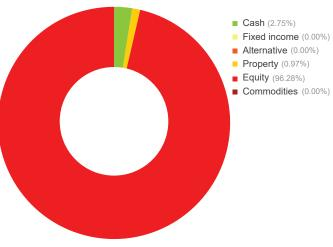
Vietnam Enterprise Investments Goldman Sachs Emerging Markets Equity

Global equity

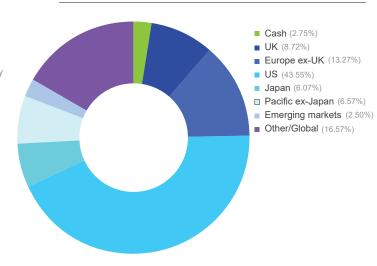
BlackRock Natural Resources Growth & Income Xtrackers MSCI World Health Care iShares Gold Producers Polar Capital Global Technology

Asset allocation

Return fell 2.90%. The EF Brompton Global Equity Fund fell 3.52%† in April while the sector fell 3.24%.



Geographic allocation



^{*} excluding cash



Investment policy

The Fund will typically invest a minimum of 80% of its net asset value in collective investment schemes, exchange traded funds and unregulated collective investment schemes. The Fund may also invest in investment trusts (and similar instruments), other transferable securities, money-market instruments, fixed income instruments, deposits and foreign exchange contracts.

Investments will not be confined by industrial, economic or geographical sector. The Fund may hold, on a temporary basis, all or part of its assets in cash or other ancillary liquid assets.

The Fund may utilise derivatives for the purposes of efficient portfolio management (typically hedging, including investing in hedged share classes, which attempts to mitigate against falls in the value of the Fund's assets and the effects of changes in currency exchange rates against the Fund's base currency, which is pounds sterling).

The Fund's benchmark is IA Global. This represents a comparator benchmark because the Fund's performance can be compared to funds which also sit within this industry sector.

For further information please visit our website at www.bromptonam.com



Dynamic Planner risk ratings are independently calculated by Distribution Technology, whose scale ranges from '1 – lowest risk' to '10 – highest risk'. Brompton Asset Management does not influence or control these ratings or the methodology used to assess risk. Brompton cannot, therefore, guarantee their accuracy or that these risk ratings will not change.

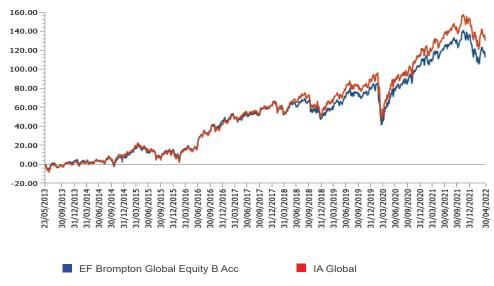
EF Brompton Global Equity Fund (continued)

An EF Brompton Multi-Manager OEIC sub-fund

Performance

Percentage growth, 23 May 2013 to 30 April 2022

EF Brompton Global Equity B Acc v IA Global since launch



Source: Lipper, NAV-NAV, sterling, net income reinvested Past performance is not an indicator of future performance

Discrete period performance (%)	Year to 30 Apr 2022	Year to 30 Apr 2021	Year to 30 Apr 2020	Year to 30 Apr 2019	Year to 30 Apr 2018
EF Brompton Global Equity B Acc	-1.73	32.64	-1.42	5.26	8.02
IA Global	0.78	33.57	-0.89	8.87	8.14
Quartile ranking	3	3	3	3	2

Cumulative performance (%) to 30 April 2022	1 month	3 months	6 months	12 months	Since launch
EF Brompton Global Equity B Acc	-3.52	-0.11	-6.81	-1.73	115.02
IA Global	-3.24	-1.01	-5.77	0.78	132.88
Quartile ranking	3	2	3	3	3

Source: Lipper, NAV-NAV, sterling, net income reinvested 1st quartile means the fund is ranked in the top 25% of funds in its sector

Important information

For full details of the fund and its risks please refer to the prospectus or Key Investor Information and Supplementary Information Document, which can be found on the Brompton Asset Management website, www.bromptonam.com. The value of assets and income generated from them may fall as well as rise. Investors may not get a steady income flow and, on disposal, may not receive all their capital back.

Past performance is not an indicator of future performance.

Brompton is not authorised to give investment advice. Please obtain professional advice before making an investment decision. Issued by Brompton Asset Management Ltd, which is a limited company registered in England and Wales under registered number 06866020 and is authorised and regulated by the Financial Conduct Authority. Registered office: 1 Knightsbridge Green, London, SW1 7QA. WAY Fund Managers Limited is the authorised corporate director (ACD) of the EF Brompton Multi-Manager Fund range and is authorised and regulated by the Financial Conduct Authority. Registered office: Cedar House, 3 Cedar Park, Cobham Road, Wimborne, Dorset, BH21 7SB.