

EF Brompton Global Growth Fund

An EF Brompton Multi-Manager OEIC sub-fund



Gill Lakin Fund manager

Investment objective

To achieve long-term capital growth

Key facts

Fund size £15.8 million Launch date 24 January 2014 Launch price IA sector **Mixed Investment** 40-85% Shares Base currency Sterling Valuation point Noon

B Shares (Retail)

Price at 28/02/19 131.06p Minimum investment £1,000 Minimum top-up £500 £100 Minimum regular savings Investment management fee 0.75% Initial charge 2% Total expense ratio 1.84%

I Shares (Institutional)

Price at 28/02/19 129.19p Minimum investment £100,000 £10,000 Minimum top-up Investment management fee 1% Total expense ratio 2.09%

ACD admin charge 0.25% Ex-dividend date 1 August Income distribution date 30 September **OEIC** sub-fund Structure Year end 31 July B SEDOL code **BG6LVX8** B ISIN code GB00BG6LVX82 I SEDOL code **BG6LVY9** GB00BG6LVY99 I ISIN code

Fund manager's commentary

UK equities rose 2.27%, outperforming global equities, which gained 1.59% in sterling. Demand for some sterling-denominated assets rose as the perceived risk of a no-deal Brexit diminished. As a result, the pound strengthened 3.43% and 1.11% respectively against the yen and dollar. The EF Brompton Global Growth Fund benefited from its relatively-high holdings in UK equity funds. Lindsell Train UK Equity outperformed, rising 2.75%, but the other UK equity holdings lagged. The Federal Reserve's "patient" approach to monetary tightening supported riskier assets despite signs that global economic growth may slow in 2019. Safe-haven assets such as global bonds and UK government bonds, however, fell 1.67% and 0.95% respectively in sterling although sterling corporate bonds rose 0.20%. Within the portfolio, Royal London Short Duration Global High Yield Bond and M&G UK Inflation Linked Corporate Bond outperformed, returning 0.61% and 0.57% respectively. The UK bond allocation increased through purchases of Schroder Strategic Credit and Artemis Strategic Bond. These funds have more than 80% of their assets in sterling-denominated or hedged investments and the flexibility to move duration. Goldman Sachs Yen Liquid Reserves was the worst performer, down 3.31% as the yen fell against sterling in response to investors' increased risk appetite, while GLG Japan Core Alpha, down 3.05%, was also conspicuously weak. Fundsmith Equity, the largest actively-managed holding, did best, rising 4.44% as it benefitted from its holdings in US technology stocks, which rose 4.18% in sterling. The EF Brompton Global Growth Fund rose 1.59%† in February while the sector gained 1.48%. Financial data source: Thomson Reuters 28 February 2019. † B Acc shares

Portfolio breakdown *

Cash funds

oldman Sachs ¥ Liquid Reserves

UK fixed income

M&G UK Inflation Linked Corporate Bond Schroder Strategic Credit Artemis Strategic Bond

Global fixed income

Royal London Short Duration Global High Yield Bond

Alternative

Man GLG UK Absolute Value F&C Real Estate Equity Long/Short Artemis US Absolute Return (£-hedged) Man GLG European Mid-Cap Equity Alternative

UK equity

Schroder Recovery Liontrust Special Situations Aberforth UK Small Companies Lindsell Train UK Equity Man GLG UK Income

Europe ex-UK equity

Schroder European JP Morgan European Smaller Companies Threadneedle European Smaller

US equity

iShares Core S&P 500

Japanese equity

Lindsell Train Japanese Equity GLG Japan CoreAlpha

Pacific ex-Japan equity

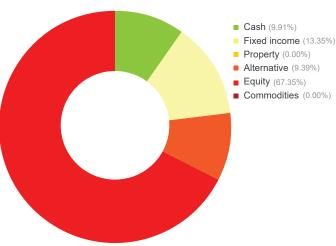
Hermes Asia ex-Japan Equity BlackRock Asia Special Situations

Emerging market equity iShares Emerging Markets Dividend

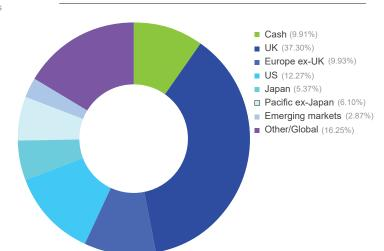
Global equity

Fundsmith Equity Lindsell Train Global Equity

Asset allocation



Geographic allocation



^{*} excluding cash



Investment policy

The Fund will invest mainly in collective investment schemes, exchange traded funds and unregulated collective investment schemes (which include limited partnerships) and may also include transferable securities (including investment trusts and similar instruments), money-market instruments, fixed income instruments, deposits and foreign exchange contracts.

It is expected that equity funds will typically make up the most significant part of the Fund's assets, with the aim of achieving the Fund's objective. However, investments will not be confined to any particular sector.

The Fund may also hold, on a temporary basis, all or part of its assets in cash or other ancillary liquid assets. The Fund may utilise derivatives for the purposes of efficient portfolio management.

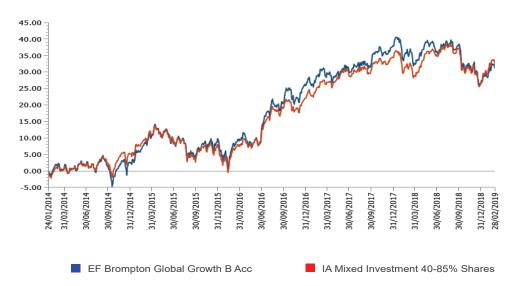
EF Brompton Global Growth Fund (continued)

An EF Brompton Multi-Manager OEIC sub-fund

Performance

Percentage growth, 24 January 2014 to 28 February 2019

EF Brompton Global Growth B Acc v IA Mixed Investment 40-85% Shares since launch



Source: Lipper, NAV-NAV, sterling, net income reinvested Past performance is not an indicator of future performance

Discrete period performance (%)	Year to 28 Feb 2019	Year to 28 Feb 2018	Year to 28 Feb 2017	Year to 28 Feb 2016	Year to 28 Feb 2015
EF Brompton Global Growth B Acc	-4.24	6.09	20.54	-1.03	6.33
IA Mixed Investment 40-85% Shares	0.00	5.42	19.09	-3.61	8.24
Quartile ranking	4	2	2	1	4

Cumulative performance (%) to 28 February 2019	1 month	3 months	6 months	12 months	Since launch
EF Brompton Global Growth B Acc	1.59	-0.86	-5.58	-4.24	31.06
IA Mixed Investment 40-85% Shares	1.48	0.74	-3.87	0.00	32.43
Quartile ranking	2	4	4	4	2

Source: Lipper, NAV-NAV, sterling, net income reinvested 1st quartile means the fund is ranked in the top 25% of funds in its sector

Important information

For full details of the fund and its risks please refer to the prospectus or Key Investor Information and Supplementary Information Document, which can be found on the Brompton Asset Management website, www.bromptonam.com. The value of assets and income generated from them may fall as well as rise. Investors may not get a steady income flow and, on disposal, may not receive all their capital back.

Past performance is not an indicator of future performance.

Brompton is not authorised to give investment advice. Please obtain professional advice before making an investment decision. Issued by Brompton Asset Management LLP, which is a limited liability partnership registered in England and Wales under registered number OC349309 and is authorised and regulated by the Financial Conduct Authority. Registered office: 1 Knightsbridge Green, London, SW1X 7QA. WAY Fund Managers Limited is the authorised corporate director (ACD) of the EF Brompton Multi-Manager Fund range and is authorised and regulated by the Financial Conduct Authority. Registered office: Cedar House, 3 Cedar Park, Cobham Road, Wimborne, Dorset BH21 7SB.

For further information please visit our website at www.bromptonam.com