

# **EF Brompton Global Opportunities Fund**

An EF Brompton Multi-Manager OEIC sub-fund



Gill Lakin Fund manager

### Investment objective

To achieve long-term capital growth with the flexibility to invest in all major asset classes.

### **Key facts**

 Fund size
 £15.8 million

 Launch date
 8 November 2012

 Launch price
 100p

 IA sector and benchmark
 Flexible Investment

 Base currency
 Sterling

 Valuation point
 Noon

#### **B Shares (Retail)**

 Price at 31/7/22
 195.72p

 Minimum investment
 £1,000

 Minimum top-up
 £500

 Minimum regular savings
 £100

 Investment management fee
 0.75%

 Initial charge
 2%

 Total expense ratio
 1.69%

## I Shares (Institutional)

 Price at 31/7/22
 190.94p

 Minimum investment
 £100,000

 Minimum top-up
 £10,000

 Investment management fee
 1%

 Total expense ratio
 1.94%

ACD admin charge 0.25% Ex-dividend date 1 August Income distribution date 30 September Structure **OEIC** sub-fund Year end 31 July B SEDOL code **B7MHLC6** B ISIN code GB00B7MHLC66 I SEDOL code **B6STGZ7** GB00B6STGZ75 I ISIN code

# Fund manager's commentary

Monetary policy tightened to combat rising inflation. The Federal Reserve and European Central Bank raised their official interest rates by three-quarters of a point and half a point respectively in July and the Bank of England raised rates by a half point in August, forecasting 13% inflation and a fourth-quarter economic contraction. Global equities and global bonds rose 6.80% and 1.92% respectively in sterling because signs of weaker economic activity might result in interest rates peaking sooner than investors had anticipated. Global growth stocks outperformed, up 9.95% in sterling, fuelled by the US technology sector's 11.59% rise. Among the EF Brompton Global Opportunities Fund's growth-oriented holdings, Martin Currie European Unconstrained, Polar Capital Global Technology and Baillie Gifford Japanese Smaller Companies did best, up 13.93%, 10.18% and 9.26% respectively. By contrast, value-oriented holdings such as the iShares Edge World Value exchange-traded fund (ETF) and Lightman European lagged, up 2.76% and down 2.28% respectively. Amongst defensively-positioned global equity holdings, the Xtrackers MSCI World Health Care ETF and Polar Capital Global Insurance also underperformed, up 3.05% and down 0.87% respectively. In response to weakening gold price, the iShares Gold Producers ETF did worst, down 4.17%, while the iShares Physical Gold exchange-traded commodity fell 3.70%. The one bond investment, Schroder Strategic Credit, outperformed, up 3.02%. Alternative investments made gains, with Man GLG UK Absolute Value and 3i Infrastructure doing best, up 3.75% and 1.82% respectively. The EF Brompton Global Opportunities Fund gained 1.95%† in July while the sector gained 3.26%. Financial data source: Refinitiv 31 July 2022 † B Acc shares

## Portfolio breakdown \*

#### UK fixed income

Schroder Strategic Credit

#### Alternative

3i Infrastructure
Man GLG UK Absolute Value
BlackRock European Absolute Alpha

#### UK equity

Man GLG Income Liontrust Special Situations iShares Core FTSE 100 Artemis UK Special Situations Aberforth UK Small Companies

# Europe ex-UK equity

Lightman European
Janus Henderson European Smaller
Companies
Martin Currie European Unconstrained

## US equity

iShares Core S&P 500

# Japanese equity

Lindsell Train Japanese Equity Man GLG Japan CoreAlpha Baillie Gifford Japanese Smaller Companies

## Pacific ex-Japan equity

Schroder Asian Total Return Matthews Asia ex Japan Dividend Baillie Gifford Pacific

#### Emerging market equity

Vietnam Enterprise Investments

# Global Equity

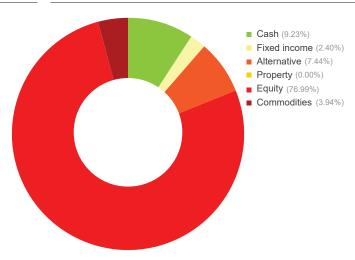
Xtrackers MSCI World Health Care Polar Capital Global Insurance BlackRock Natural Resources Growth & Income Polar Capital Global Technology

iShares Edge MSCI World Value iShares Gold Producers

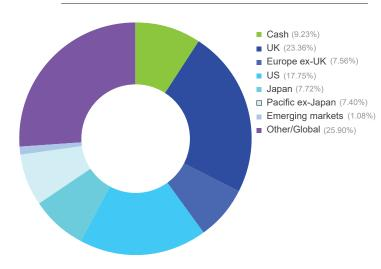
## Commodities

iShares Physical Gold

# **Asset allocation**



# **Geographic allocation**





<sup>\*</sup> excluding cash



#### Investment policy

The Fund will typically invest a minimum of 80% of its net asset value in collective investment schemes, exchange traded funds and unregulated collective investment schemes.

The Fund may also invest in investment trusts (and similar instruments), other transferable securities, money-market instruments, fixed income instruments, deposits and foreign exchange contracts. Investments will not be confined by industrial, economic or geographical sector.

Although the Fund will usually be invested across a range of asset classes, in certain market conditions, the Investment Manager may decide to hold up to 100% in equity markets. This would be for a limited period and only in exceptional circumstances.

The Fund may also hold, on a temporary basis, all or part of its assets in cash or other ancillary liquid assets.

The Fund may utilise derivatives for the purposes of efficient portfolio management (typically hedging, including investing in hedged share classes, which attempts to mitigate against falls in the value of the Fund's assets and the effects of changes in currency exchange rates against the Fund's base currency, which is pounds sterling).

The Fund's benchmark is IA Flexible Investment. This represents a comparator benchmark because the Fund's performance can be compared to funds which also sit within this industry sector.

For further information please visit our website at www.bromptonam.com



Dynamic Planner risk ratings are independently calculated by Distribution Technology, whose scale ranges from '1 – lowest risk' to '10 – highest risk'. Brompton Asset Management does not influence or control these ratings or the methodology used to assess risk. Brompton cannot, therefore, guarantee their accuracy or that these risk ratings will not change.

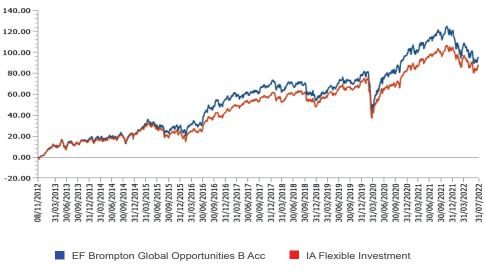
# EF Brompton Global Opportunities Fund (continued)

An EF Brompton Multi-Manager OEIC sub-fund

#### Performance

Percentage growth, 8 November 2012 to 31 July 2022

EF Brompton Global Opportunities B Acc v IA Flexible Investment since launch



Source: Lipper, NAV-NAV, sterling, net income reinvested Past performance is not an indicator of future performance

Discrete period performance (%)	Year to 31 July 2022	Year to 31 July 2021	Year to 31 July 2020	Year to 31 July 2019	Year to 31 July 2018
EF Brompton Global Opportunities B Acc	-8.57	21.14	0.24	3.53	5.70
IA Flexible Investment	-4.55	19.73	-2.66	4.50	5.75
Quartile ranking	4	2	2	3	3

Cumulative performance (%) to 31 July 2022	1 month	3 months	6 months	12 months	Since launch
EF Brompton Global Opportunities B Acc	1.95	-3.44	-4.11	-8.57	95.72
IA Flexible Investment	3.26	-2.01	-3.03	-4.55	88.49
Quartile ranking	4	4	3	4	3

Source: Lipper, NAV-NAV, sterling, net income reinvested 1st quartile means the fund is ranked in the top 25% of funds in its sector

#### Important information

For full details of the fund and its risks please refer to the prospectus or Key Investor Information and Supplementary Information Document, which can be found on the Brompton Asset Management website, www.bromptonam.com. The value of assets and income generated from them may fall as well as rise. Investors may not get a steady income flow and, on disposal, may not receive all their capital back.

## Past performance is not an indicator of future performance.

Brompton is not authorised to give investment advice. Please obtain professional advice before making an investment decision. Issued by Brompton Asset Management Ltd, which is a limited company registered in England and Wales under registered number 06866020 and is authorised and regulated by the Financial Conduct Authority. Registered office: 1 Knightsbridge Green, London, SW1 7QA. WAY Fund Managers Limited is the authorised corporate director (ACD) of the EF Brompton Multi-Manager Fund range and is authorised and regulated by the Financial Conduct Authority. Registered office: Cedar House, 3 Cedar Park, Cobham Road, Wimborne, Dorset, BH21 7SB.