

FP Brompton Global Equity Fund

An FP Brompton Multi-Manager OEIC sub-fund



Fund manager

Investment objective

To achieve longer-term capital growth by investing in markets in both the UK and overseas

Key facts

£7.2 million Fund size Launch date 23 May 2013 Launch price 100p IA sector Global Base currency Sterling Valuation point Noon

B Shares (Retail)

Price at 31/03/15 117.39p Minimum investment £1.000 Minimum top-up £500 Minimum regular savings £100 Investment management fee 0.75% Initial charge 2% Total expense ratio 1.70%

I Shares (Institutional)

Price at 31/03/15 116.85p £100,000 Minimum investment £10,000 Minimum top-up Investment management fee 1%

Admin charge 0.25% Ex-dividend date 1 August 30 September Income distribution date Structure **OEIC** sub-fund Year end 31 July B SEDOL code **B6Y1P94** B ISIN code GB00B6Y1P942 B7KKN09 LSEDOL code I ISIN code GB00B7KKN090

Fund manager's commentary

Global equity markets rose 2.55% in sterling as the European Central Bank formally commenced quantitative easing. Europe ex-UK equities outperformed, gaining 3.01%. The FP Brompton Global Equity Fund's significant allocation to Europe ex-UK equity funds benefited performance, with the dollar-hedged UBS MSCI EMU exchange-traded fund and the sterling-hedged Schroder European Alpha Income fund returning 7.11% and 4.18% respectively. Foreign exchange markets remained volatile and sterling fell as investors pondered the potential outcomes of May's general election. The dollar and the yen gained 4.10% and 3.77% respectively against sterling. Commodity prices remained weak in response to the rise in the dollar, with the oil price falling 4.06% in sterling. The high representation of natural resources companies in the UK stockmarket contributed to 1.98% fall for UK equities but GLG Undervalued Assets outperformed, gaining 0.43%. Commodity price weakness negatively affected the Blackrock World Mining investment trust and Blackrock Gold & General, which fell 3.80% and 6.68% respectively. The agreed takeover bid by Royal Dutch Shell for BG Group announced after the month end may indicate that the sell-off has been overdone. Dollar strength spurred the Tokyo exchange to a 5.91% gain and Lindsell Train Japanese Equity gained 12.92%. Better-than-expected Chinese economic data and the lifting of restrictions governing overseas investors' ability to invest in Chinese equities fuelled local stockmarket gains. The Fidelity China Special Situations investment trust and Hermes Asia ex-Japan rose 8.30% and 6.68% respectively. The FP Brompton Global Equity Fund gained 3.73% in March compared to 3.37% for the sector.

Financial data source: Thomson Reuters 31 March 2015

Portfolio breakdown *

UK equity

GLG Undervalued Assets

Europe ex-UK equity

Fidelity Germany Schroder European UBS MSCI EMU ETF (\$ hedged) WisdomTree Europe Small Cap Dividend Schroder European Alpha Income (£ hedged)

US equity

iShares Core S&P 500 SPDR S&P 500

Japanese equity

GLG Japan CoreAlpha (\$ hedged) CF Morant Wright Nippon Yield Lindsell Train Japanese Equity

Pacific ex-Japan equity

Hermes Asia ex Japan Equity

Emerging market equity

Schroder Small Cap Discovery Fidelity China Special Situations

Global equity

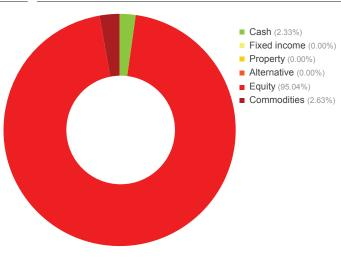
Polar Capital Global Financials Sub Shares Fundsmith Equity

Commodities

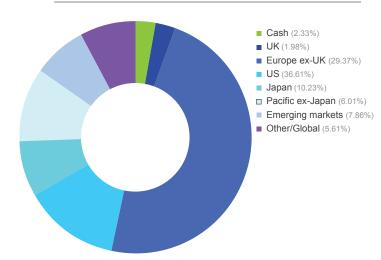
BlackRock World Mining PLC BlackRock Gold & General

* excluding cash

Asset allocation



Geographic allocation





Investment policy

The Fund will principally invest in collective investment schemes, exchange-traded funds and unregulated collective investment schemes (which include limited partnerships). The Fund may also invest in investment trusts (and similar instruments) and other transferable securities, money-market instruments, fixed income instruments, deposits and foreign exchange contracts. Investments will not be confined to any particular sector.

The Fund may hold, on a temporary basis, all or part of its assets in cash or other ancillary liquid assets. The Fund may utilise derivatives for the purposes of efficient portfolio management.

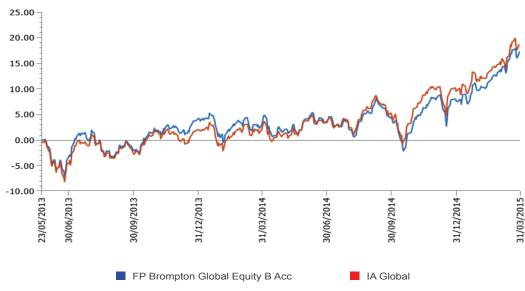
FP Brompton Global Equity Fund (continued)

An FP Brompton Multi-Manager OEIC sub-fund

Performance

Percentage growth, 23 May 2013 to 31 March 2015

FP Brompton Global Equity B Acc v IA Global since launch



Source: Lipper, NAV-NAV, sterling, net income reinvested Past performance is not an indicator of future performance

Discrete period performance (%)	Year to 31 Mar 2015	
FP Brompton Global Equity B Acc	14.06	
IA Global	16.27	
Quartile ranking	3	

Cumulative performance (%) to 31 March 2015	1 month	3 months	6 months	12 months	Since launch
FP Brompton Global Equity B Acc	3.73	9.19	12.34	14.06	17.39
IA Global	3.37	8.24	12.73	16.27	18.61
Quartile ranking	1	1	3	3	3

Source: Lipper, NAV-NAV, sterling, net income reinvested 1st quartile means the fund is ranked in the top 25% of funds in its sector

For further information please visit our website at www.bromptonam.com

Important information

For full details of the fund and its risks please refer to the prospectus or simplified prospectus, which can be found on the Brompton Asset Management website, www.bromptonam.com. The value of assets and income generated from them may fall as well as rise. Investors may not get a steady income flow and, on disposal, may not receive all their capital back.

Distributions may be paid at the expense of capital performance. Past performance is not an indicator of future performance.

Brompton is not authorised to give investment advice. Please obtain professional advice before making an investment decision.

Issued by Brompton Asset Management LLP, which is a limited liability partnership registered in England and Wales under registered number

OC349309 and is authorised and regulated by the Financial Conduct Authority. Registered office: 1 Knightsbridge Green, London, SW1X 7QA. A list
of members is open to inspection at the registered office. Fund Partners Limited (formerly IFDS Managers Limited) is the authorised corporate director

(ACD) of the FP Brompton Multi-Manager Fund range and is authorised and regulated by the Financial Conduct Authority. Registered office: Cedar

House, 3 Cedar Park, Cobham Road, Wimborne, Dorset BH21 7SB.