

BROMPTON ASSET MANAGEMENT

31 October 2024



Fund manager



Investment objective

The objective of the Fund is to provide maximum capital growth.

Key facts

Fund size £32.1 million IA Flexible IA sector and benchmark Investment Sterling Base currency

Noon Valuation point 9 December 1991 Launch date

Structure Unit trust 31 March Year end Distribution date 31 May

The fund is managed with a 0% target yield.

T Income Shares

15 January 2013 Launch date Launch price Price at 31 October 2024 211.08p £10,000 Minimum investment 1.30% Investment management fee Total expense ratio 1 98% SEDOL code B99K1J9 GB00B99K1J99 ISIN code

T class shares are only available to existing WAY Trustees Limited (WTL) IHT plan investors.

E Income & Accumulation Shares

Launch date 15 January 2013 Launch price 100p 219.12p E Inc price at 31 Oct 2024 E Acc price at 31 Oct 2024 219.85p Minimum investment £10.000 Investment management fee 1.00% 1.68% Total expense ratio Inc SEDOL code B970YR0 GB00B970YR05 Inc ISIN code Acc SEDOL code B96VT46 GB00B96VT465 Acc ISIN code E class shares are available for direct fund investment. For information, please ring the dealing line, 01202 855856.

C Income Shares

Launch date 1 November 2022 Launch price Price at 31 October 2024 119.38p Minimum investment £10,000 Investment management fee 0.65% 1.33% Total expense ratio SEDOL code **BONKEHO** ISIN code GROORONKEHOS C class shares are available for WTL investors

paying trust fees directly to WTL.

WAY Flexible Global Growth Portfolio

A unit trust managed by Brompton Asset Management

Fund manager's commentary

Global equities and bonds rose 2.02% and 0.84% in sterling respectively as investors awaited the US election. In the event, Donald Trump won the presidency and the Republicans secured majorities in both houses of Congress, enhancing Trump's chances of implementing his plans. US stocks fell 0.91% in dollar terms but rose 3.39% in sterling, the result of the dollar's 4.33% rise against the pound. Currency hedging hurt the WAY Flexible Global Growth Portfolio's global bond holdings, with the sterling-hedged Vanguard Global Aggregate Bond investment weakest, down 1.64%. Dollar-strength hurt equities in Asia excluding Japan and emerging markets, down 0.32% and 0.18% respectively in sterling. Within the portfolio, Mobius Investment Trust and Redwheel Next Generation Emerging Markets Equity rose 0.72% and 0.54% respectively but Schroder Asian Total Return fell 1.52%. Indian equities fell 3.65% in sterling because a rising oil price, up 7.38% in sterling in October, may prove a headwind for the oil-importing Indian economy. UK stocks fell 1.67%, led lower by small companies, down 2.75% in the run-up to Labour's inaugural budget, which included tax and spending increases. Consumers and businesses may, however, gain in confidence, committing to longer-term spending as a result of greater clarity after the budget, leading to stronger economic activity. Within the portfolio, Fidelity Special Situations fell only 0.50% but Artemis UK Special Situations fell 1.49%. Amid heightened political uncertainty, gold rose 8.28% in sterling as investors sought safe-haven investments. The WAY Flexible Global Growth Portfolio rose 0.23% in October while the sector rose 0.13%.

Financial data source: Refinitiv 31 October 2024 † E Acc shares

Portfolio breakdown *

UK fixed income TwentyFour Strategic Income Janus Henderson Strategic Bond

Global fixed income

Vanguard Global Aggregate Bond (£-hedged) Pimco Global Low Duration Real Return (£-hedged)

Alternative Man GLG UK Absolute Value

UK equity Fidelity Special Situations Fidelity Index UK Chelverton UK Equity Growth Man GLG Undervalued Assets Artemis UK Special Situations

US equity Fidelity Index US

Europe ex-UK equity

BlackRock European Dynamic Lightman European

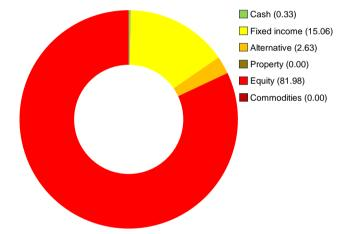
Japanese equity Fidelity Index Japan Comgest Growth Japan

Pacific ex-Japan equity

Man GLG Asia ex Japan Equity Baillie Gifford Pacific Schroder Asian Total Return

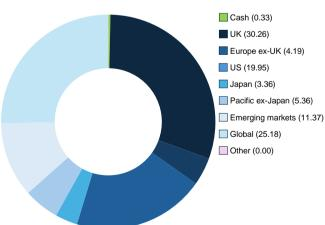
Emerging market equity
Baillie Gifford Emerging Markets Growth
Stewart Investors Indian Subcontinent Redwheel Next Generation Emerging Markets Equity
Mobius Investment Trust
Vietnam Enterprise Investments

Global equity Fidelity Index World First Sentier Global Listed Infrastructure Polar Capital Global Insurance Polar Capital Global Technology iShares Gold Producers



Asset allocation (%)

Geographic allocation (%)



^{*}excluding cash and holdings of less than 0.25% of NAV

Please see overleaf for performance and other important information



Investment objective & policy

The objective of the Fund is to provide maximum capital growth.

The Fund will seek to achieve its objective from an actively managed and diversified portfolio of collective investment schemes (including investment trusts) with exposure to underlying assets such as equities, bonds, money market instruments, property and commodities. The Investment Adviser will not be constrained by underlying asset type or geographical split of the Fund's portfolio. The Fund may be invested up to 100% in schemes investing in equity securities, in appropriate market conditions.

The use of derivatives is not permitted but borrowing of up to 10% of the Fund's net asset value will be permitted on a temporary basis. The Fund may invest in hedged share classes of underlying funds.

Although the Fund will normally remain fully invested, the property of the Fund may consist of up to 10% cash or near cash where this may be reasonably regarded as necessary in order to enable the pursuit of the Fund's objective, settlement of redemptions of units and the efficient management of the Fund in accordance with its objectives or other purposes which may be reasonably regarded as ancillary to the objectives of the Fund.

The Fund's benchmark is IA Flexible Investment. This represents a comparator benchmark because the Fund's performance can be compared to funds which also sit within this industry sector.

For further information including details of all share classes please visit our website at www.bromptonam.com

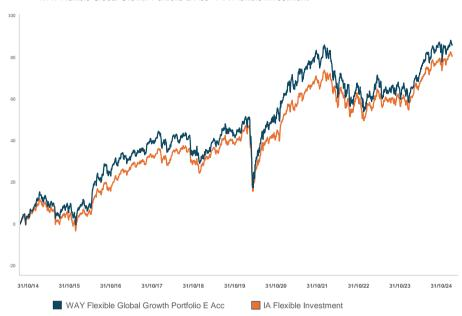
WAY Flexible Global Growth Portfolio (continued)

A unit trust managed by Brompton Asset Management

Performance†

Percentage growth, 31 October 2014 to 31 October 2024

WAY Flexible Global Growth Portfolio E Acc* v IA Flexible Investment



Source: LSEG Lipper, NAV-NAV, sterling, net income reinvested Past performance is not an indicator of future performance

Discrete period performance (%)	Year to 31 Oct 2024	Year to 31 Oct 2023	Year to 31 Oct 2022	Year to 31 Oct 2021	Year to 31 Oct 2020	Year to 31 Oct 2019	Year to 31 Oct 2018
WAY Flexible Global Growth Portfolio E Acc	17.20	1.98	-13.57	20.13	4.81	7.16	-4.53
IA Flexible Investment	16.35	1.90	-10.07	21.06	0.41	7.57	-2.34
Quartile ranking	2	3	3	3	2	3	4

Cumulative performance (%) to 31 October 2024	1 month	3 months	1 year	3 years	5 years	10 years	Since launch
WAY Flexible Global Growth Portfolio E Acc	0.23	0.73	17.20	3.30	30.06	85.89	83.41
IA Flexible Investment	0.13	0.94	16.35	6.63	29.61	80.50	86.59
Quartile ranking	2	3	2	3	2	2	3

^{*}Source: LSEG Lipper, NAV-NAV, sterling. The E Accumulation share class launched on 15 January 2013. Performance history prior to that date is that of the A Acc share class. The backdated performance is based upon the actual returns of the A Acc share class with no alteration for differing fee levels between these share classes. † Brompton took over management of the fund on 20 December 2013.

Past performance is not an indicator of future performance.

Important Information

For full details of the fund and its risks please refer to the prospectus or Key Investor Information and Supplementary Information Document, which can be found on the Brompton Asset Management website, www.bromptonam.com. The value of assets and income generated from them may fall as well as rise. Investors are unlikely to receive income and, on disposal, may not receive all their capital back. Past performance is not an indicator of future performance.

Brompton is not authorised to give investment advice. Please obtain professional advice before making an investment decision. Issued by Brompton Asset Management Ltd, which is a limited company registered in England and Wales under registered number 06866020 and is authorised and regulated by the Financial Conduct Authority, firm reference number 942254. Registered office: 1 Knightsbridge Green, London, SW1X 7QA. WAY Fund Managers Limited is the unit trust manager (UTM) of the Fund and is authorised and regulated by the Financial Conduct Authority. Registered office: Cedar House, 3 Cedar Park, Cobham Road, Wimborne, Dorset, BH21 7SB.