ASSET MANAGEMENT

Investment objective

The objective of the Fund is to provide long-term capital growth.

Key facts

Fund size £38.4 million IA sector Mixed Investment 20-60% Shares

Base currency Sterling Valuation point Noon

Launch date 9 December 1991

The fund is managed with a 0% target yield.

T Income Shares

Launch date 15 January 2013 Launch price 100p Price at 31/8/23 153.53p Minimum investment £10,000 Minimum regular savings N/A 1.30% Investment management fee Initial charge 2% Total expense ratio 2.04% Year end 31 March 31 May Distribution date Structure **Unit trust** SEDOL code B8BBGK9 ISIN code GB00B8BBGK95

T class shares are for use within the WAY IHT

E Income & Accumulation Shares

15 January 2013 Launch date Launch price 100p E Inc price at 31/8/23 158.57p E Acc price at 31/8/23 158.38p Minimum investment £10.000 Minimum regular savings £100 1.00% Investment management fee Initial charge 2% 1.74% Total expense ratio Year end 31 March Distribution date 31 May **Unit trust** Structure Inc SEDOL code B972001 GB00B9720012 Inc ISIN code Acc SEDOL code **B96WY44** Acc ISIN code GB00B96WY448

E class shares are available for direct fund investment. For information, please ring the dealing line, 01202 855856.

WAY Global Balanced Portfolio

A unit trust managed by **Brompton Asset Management**

31 August 2023

Gill Lakin Fund manager



Sean Standen

Fund manager's commentary

Global equities fell 1.26% in sterling while global bonds gained 0.15%. Within the WAY Global Balanced Portfolio's global equity holdings, Polar Capital Global Insurance outperformed, up 1.10%, but the iShares Gold Producers exchange-traded fund and First Sentier Global Listed Infrastructure fell 4.48% and 4.06% respectively. Equities in Asia excluding Japan and emerging markets lagged, falling 4.95% and 4.69% respectively in sterling, driven lower by Chinese stocks, down 7.55% as China's manufacturing Purchasing Managers Index fell below 50, signalling contraction. Within the portfolio, Stewart Investors Indian Subcontinent gained 0.39% and the other significant holdings also outperformed. UK inflation eased from 7.9% in July to 6.8% but core inflation was unchanged at 6.9%. UK stocks underperformed, falling 2.52% while small companies fell 2.57%. Liontrust Special Situations and Artemis UK Special Situations proved resilient, down 1.64% and 2.31% respectively, but Chelverton UK Equity Growth and Liontrust UK Smaller Companies fell 3.55% and 3.43% respectively. In Europe excluding the UK, where stocks fell 2.46% in sterling, both significant holdings lagged, with Janus Henderson European Smaller Companies weakest, down 4.69%. UK government bonds and sterling corporate bonds fell 0.60% and 0.12% respectively. Goldman Sachs Global Strategic Income Bond and Schroder Strategic Credit returned 0.76% and 0.25% respectively but the sterling-hedged holdings in Redwheel Asia Convertibles and Legal & General Global Inflation Linked Bond fell 2.43% and 0.77% respectively. The WAY Global Balanced Portfolio fell 1.25%† in August while the sector fell 0.93%.

Financial data source: Refinitiv 31 August 2023. † E Acc shares

Portfolio breakdown*

UK fixed income

Schroder Strategic Credit Jupiter Dynamic Bond Janus Henderson Strategic Bond

Global fixed income

Vanguard Global Aggregate Bond (£-hedged) iShares \$ Treasury Bond 7-10 Years (£-hedged) Redwheel Asia Convertibles (£-hedged) Goldman Sachs Global Strategic Income Bond Legal & General Global Inflation Linked Bond (£-hedged)

Alternative

Trojan

Man GLG LIK Absolute Value CT Real Estate Equity Market Neutral BlackRock European Absolute Alpha

UK equity

Artemis UK Special Situations Liontrust Special Situations Chelverton UK Equity Growth Liontrust UK Smaller Companies Fidelity Index UK

Europe ex-UK equity BlackRock European Dynamic

Janus Henderson European Smaller Companies

US equity

Fidelity Index US

Japanese equity Man GLG Japan CoreAlpha

Baillie Gifford Japanese Smaller Companies T Rowe Price Japanese Equity

Pacific ex-Japan equity

Man GLG Asia (ex Japan) Equity

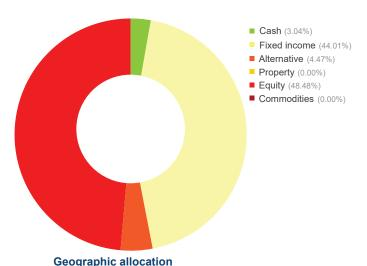
Emerging market equity

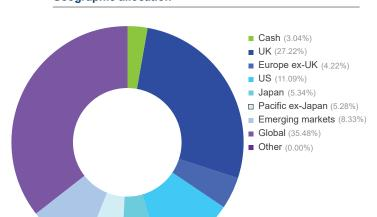
Baillie Gifford Emerging Markets Growth Stewart Investors Indian Subcontinent Redwheel Global Emerging Markets

Global equity

Polar Capital Global Technology iShares Gold Producers Polar Capital Global Insurance First Sentier Global Listed Infrastructure

Asset allocation





excluding cash and holdings of less than 0.25%



Investment objective & policy

The objective of the Fund is to provide long-term capital growth.

The Fund will seek to achieve its objective from an actively managed and diversified portfolio of collective investment schemes (including investment trusts) with exposure to cash, fixed interest securities, equity and equity-linked investments selected from various markets worldwide encompassing a variety of economic sectors. The Fund will typically invest between 20% and 60% of its portfolio in schemes which invest in equity securities.

The use of derivatives is not permitted but borrowing of up to 10% of the Fund's net asset value will be permitted on a temporary basis. The Fund may invest in hedged share classes of underlying funds.

Although the Fund will normally remain fully invested, the property of the Fund may consist of up to 10% cash or near cash where this may be reasonably regarded as necessary in order to enable the pursuit of the Fund's objective, the settlement of redemptions of units and the efficient management of the Fund in accordance with its objectives or other purposes which may be reasonably regarded as ancillary to the objectives of the Fund.

The Fund's benchmark is IA Mixed Investment 20-60% Shares. This represents a comparator benchmark because the Fund's performance can be compared to funds which also sit within this industry sector.

For further information including details of all share classes please visit our website at www.bromptonam.com

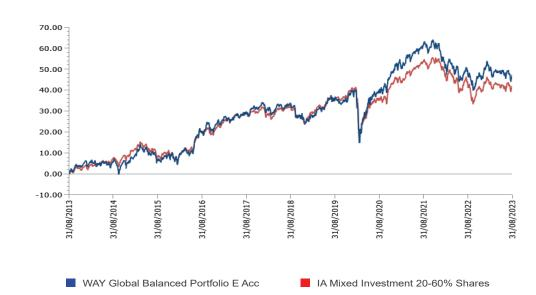
WAY Global Balanced Portfolio (continued)

A unit trust managed by Brompton Asset Management

Performance+

Percentage growth for 10 years to 31 August 2023

WAY Global Balanced Portfolio E Acc* v IA Mixed Investment 20-60% Shares



Discrete period performance (%)	Year to 31 Aug 2023	Year to 31 Aug 2022	Year to 31 Aug 2021	Year to 31 Aug 2020	Year to 31 Aug 2019
WAY Global Balanced Portfolio E Acc	-0.72	-8.27	15.55	3.04	1.95
IA Mixed Investment 20-60% Shares	-0.37	-7.32	13.42	-0.06	3.13
Quartile ranking	3	3	2	1	3

Cumulative performance (%) to 31 August 2023	1 month	3 months	6 months	12 months	10 years
WAY Global Balanced Portfolio E Acc	-1.25	-0.73	-1.50	-0.72	47.29
IA Mixed Investment 20-60% Shares	-0.93	0.53	-0.48	-0.37	42.14
Quartile ranking	4	4	3	3	2

^{*}Source: Lipper, NAV-NAV, sterling. The E Accumulation share class launched on 15 January 2013. Performance history prior to that date is that of the A Acc share class. The backdated performance is based upon the actual returns of the A Acc share class with no alteration for differing fee levels between these share classes.

Important information

For full details of the fund and its risks please refer to the prospectus or Key Investor Information and Supplementary Information Document, which can be found on the Brompton Asset Management website, www.bromptonam.com. The value of assets and income generated from them may fall as well as rise. Investors are unlikely to receive income and, on disposal, may not receive all their capital back. Past performance is not an indicator of future performance.

Brompton is not authorised to give investment advice. Please obtain professional advice before making an investment decision. Issued by Brompton Asset Management Ltd, which is a limited company registered in England and Wales under registered number 06866020 and is authorised and regulated by the Financial Conduct Authority. Registered office: 1 Knightsbridge Green, London, SW1 7QA. WAY Fund Managers Limited is the unit trust manager (UTM) of the Fund and is authorised and regulated by the Financial Conduct Authority. Registered office: Cedar House, 3 Cedar Park, Cobham Road, Wimborne, Dorset, BH21 7SB.

[†] Brompton took over management of the fund on 20 December 2013.

Past performance is not an indicator of future performance.