BROMPTON ASSET MANAGEMENT

Investment objective

The objective of the Fund is to provide long-term capital growth.

Key facts

Fund size £43.5 million
IA sector Mixed Investment
20-60% Shares

Base currency Sterling
Valuation point Noon

Launch date 9 December 1991

The fund is managed with a 0% target yield.

T Income Shares

Launch date 15 January 2013 Launch price 100p Price at 30/06/20 142.94p £10,000 Minimum investment Minimum regular savings N/A 1.30% Investment management fee Initial charge 2% Total expense ratio 2.05% Year end 31 March 31 May Distribution date Structure **Unit trust** SEDOL code B8BBGK9 ISIN code GB00B8BBGK95

T class shares are for use within the WAY IHT plans.

E Income & Accumulation Shares

Launch date	15 January 201
Launch price	100p
E Inc price at 30/06/20	146.24p
E Acc price at 30/06/20	146.06p
Minimum investment	£10,000
Minimum regular savings	£100
Investment management fee	1.00%
Initial charge	2%
Total expense ratio	1.75%
Year end	31 March
Distribution date	31 May
Structure	Unit trust
Inc SEDOL code	B972001
Inc ISIN code	GB00B9720012
Acc SEDOL code	B96WY44
Acc ISIN code	GB00B96WY44

E class shares are available for direct fund investment. For information, please ring the dealing line, 01202 855856.

Previously called WAY Global Blue Managed Portfolio. The name of the fund changed on 31 March 2019.

WAY Global Balanced Portfolio#

A unit trust managed by Brompton Asset Management

30 June 2020

Gill Lakin Fund manager



Sean Standen

Fund manager's commentary

Global equities rose 3.30% in sterling on signs the world economy may recover from lockdown faster than anticipated. A US indicator signalled growth and 4.8 million jobs were created, cutting unemployment to 11.1%. US technology shares gained 6.76% in sterling and the WAY Global Balanced Portfolio's Polar Capital Global Technology holding rose 6.19%. US equities lagged overall, up only 2.05% on rising Covid-19 cases and opinion polls implying Democratic wins in the presidential and senate elections. Equities in Europe excluding the UK outperformed, gaining 4.98% in sterling as confidence surveys improved. Fidelity Germany and BlackRock European Dynamic did better, rising 6.84% and 6.50% respectively, but Threadneedle European Smaller Companies lagged, rising 0.88%. Equities in Asia excluding Japan and emerging markets rose 8.49% and 7.46% respectively in sterling on improving economic data and signs Covid-19 had been contained for now. Among significant investments, Goldman Sachs Emerging Markets Equity outperformed, rising 9.76%, but Fidelity Asian Special Situations lagged, rising 7.83%. Among the alternative holdings, Man GLG UK Absolute Value gained 1.70%. In fixed income markets, riskier bonds outperformed, with sterling high yield bonds up 3.05% while UK government bonds fell 0.57%. Within the portfolio, the sterlinghedged RWC Asia Convertibles holding and Schroder Strategic Credit returned 4.64% and 1.55% respectively. Gold rose as investors sought diversification and the potential for some protection should stockmarkets fall. The iShares Gold Producers exchange-traded fund gained 5.62%. The WAY Global Balanced Portfolio rose 1.48%† in June while the sector rose 1.40%. Financial data source: Refinitiv 30 June 2020. † E Acc shares

Portfolio breakdown*

UK fixed income

Schroder Strategic Credit Jupiter Dynamic Bond

Global fixed income

Goldman Sachs Global Strategic Income Bond Vanguard Global Bond (£-hedged) RWC Asia Convertibles (£-hedged) iShares \$ Treasury Bond 1-3 Yrs Legal & General Global Inflation Linked Bond (£-hedged) Vanguard Global Short-Term Bond (\$-hedged)

Alternative

Trojan

BlackRock European Absolute Alpha Man GLG UK Absolute Value F&C Real Estate Equity Long/Short

UK equity

Liontrust Special Situations Fidelity Index UK Chelverton UK Equity Growth Lindsell Train UK Equity GLG Undervalued Assets Vanguard FTSE 250 Aberforth UK Small Companies

Europe ex-UK equity

BlackRock European Dynamic Fidelity Germany Threadneedle European Smaller Companies BGF Continental European

US equity

Fidelity Index US iShares Core S&P 500

Japanese equity

Comgest Growth Japan T Rowe Price Japanese Equity Lindsell Train Japanese Equity

Pacific ex-Japan equity Fidelity Asian Special Situation

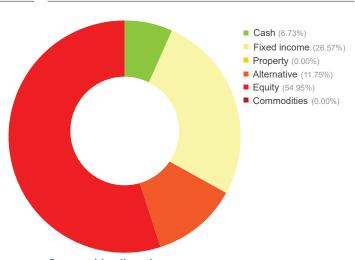
Emerging market equity
Goldman Sachs Emerging Markets Equity

Goldman Sachs Er Global equity

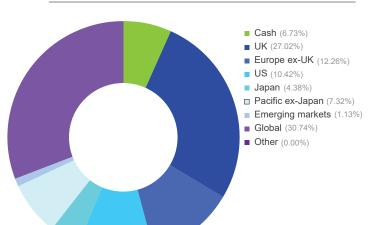
Fundsmith Equity

Polar Capital Global Technology Polar Capital Healthcare Opportunities iShares Gold Producers

Asset allocation







excluding cash and holdings of less than 0.25% of NAV



Investment objective & policy

The objective of the Fund is to provide long-term capital growth.

The Fund will seek to achieve its objective from an actively managed and diversified portfolio of collective investment schemes (including investment trusts) with exposure to cash, fixed interest securities, equity and equity-linked investments selected from various markets worldwide encompassing a variety of economic sectors. The Fund will typically invest between 20% and 60% of its portfolio in schemes which invest in equity securities.

The use of derivatives is not permitted but borrowing of up to 10% of the Fund's net asset value will be permitted on a temporary basis. The Fund may invest in hedged share classes of underlying funds.

Although the Fund will normally remain fully invested, the property of the Fund may consist of up to 10% cash or near cash where this may be reasonably regarded as necessary in order to enable the pursuit of the Fund's objective, the settlement of redemptions of units and the efficient management of the Fund in accordance with its objectives or other purposes which may be reasonably regarded as ancillary to the objectives of the Fund.

The Fund's benchmark is IA Mixed Investment 20-60% Shares. This represents a comparator benchmark because the Fund's performance can be compared to funds which also sit within this industry sector.

For further information including details of all share classes please visit our website at www.bromptonam.com

Previously called WAY Global Blue Managed Portfolio. The name of the fund changed on 31 March 2019.

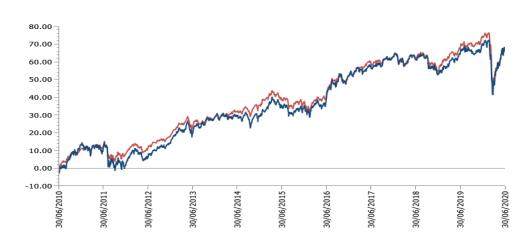
WAY Global Balanced Portfolio (continued)

A unit trust managed by Brompton Asset Management

Performance+

Percentage growth for 10 years to 30 June 2020

WAY Global Balanced Portfolio E Acc* v IA Mixed Investment 20-60% Shares



■ WAY Global Balanced Portfolio E Acc

IA Mixed Investment 20-60% Shares

Discrete period performance (%)	Year to 30 Jun 2020	Year to 30 Jun 2019	Year to 30 Jun 2018	Year to 30 Jun 2017	Year to 30 Jun 2016
WAY Global Balanced Portfolio E Acc	1.62	1.84	3.13	11.79	4.14
IA Mixed Investment 20-60% Shares	-0.75	3.05	2.52	12.08	2.34
Quartile ranking	2	3	2	3	2

Cumulative performance (%) to 30 June 2020	1 month	3 months	6 months	12 months	10 years
WAY Global Balanced Portfolio E Acc	1.48	12.89	-1.64	1.62	66.95
IA Mixed Investment 20-60% Shares	1.40	10.20	-4.28	-0.75	66.33
Quartile ranking	2	1	2	2	3

^{*}Source: Lipper, NAV-NAV, sterling. The E Accumulation share class launched on 15 January 2013. Performance history prior to that date is that of the A Acc share class. The backdated performance is based upon the actual returns of the A Acc share class with no alteration for differing fee levels between these share classes.

Past performance is not an indicator of future performance.

Important information

For full details of the fund and its risks please refer to the prospectus or Key Investor Information and Supplementary Information Document, which can be found on the Brompton Asset Management website, www.bromptonam.com. The value of assets and income generated from them may fall as well as rise. Investors are unlikely to receive income and, on disposal, may not receive all their capital back. Past performance is not an indicator of future performance.

Brompton is not authorised to give investment advice. Please obtain professional advice before making an investment decision. Issued by Brompton Asset Management LLP, which is a limited liability partnership registered in England and Wales under registered number OC349309 and is authorised and regulated by the Financial Conduct Authority. Registered office: 1 Knightsbridge Green, London, SW1X 7QA. WAY Investment Services Limited is the Distributor of the Fund and is an appointed representative of Investment & Tax Advisory Services who is authorised and regulated by the Financial Conduct Authority. Registered Office: 3 Cedar Park, Cobham Road, Wimborne, Dorset, BH21 7SB.

[†] Brompton took over management of the fund on 20 December 2013.