

Investment objective

The objective of the Fund is to provide long-term capital growth.

Key facts

Fund size £40.3 million IA sector Mixed Investment 20-60% Shares

Base currency Sterling Valuation point Noon

Launch date 9 December 1991

The fund is managed with a 0% target yield.

T Income Shares

Launch date 15 January 2013 Launch price 100p Price at 31/5/24 165.96p Minimum investment £10,000 Minimum regular savings N/A 1.30% Investment management fee Initial charge 2% Total expense ratio 2.03 Year end 31 March 31 May Distribution date Structure **Unit trust** SEDOL code B8BBGK9 ISIN code GB00B8BBGK95

T class shares are for use within the WAY IHT

E Income & Accumulation Shares

15 January 2013 Launch date Launch price 100p E Inc price at 31/5/24 171.78p E Acc price at 31/5/24 171.58p Minimum investment £10.000 Minimum regular savings £100 1.00% Investment management fee Initial charge 2% 1.73% Total expense ratio Year end 31 March Distribution date 31 May Unit trust Structure Inc SEDOL code B972001 GB00B9720012 Inc ISIN code Acc SEDOL code **B96WY44** Acc ISIN code GB00B96WY448

E class shares are available for direct fund investment. For information, please ring the dealing line, 01202 855856.

31 May 2024







Sean Standen

Fund manager's commentary

Brompton Asset Management

A unit trust managed by

WAY Global Balanced Portfolio

The Federal Reserve and Bank of England left their official interest rates unchanged with US inflation higher than expected but the European Central Bank cut its rate by a quarter percentage point shortly after the month end because eurozone inflation prospects had improved. Equities in Europe excluding the UK outperformed, rising 3.73% in sterling against 2.40% for global equities. The WAY Global Balanced Portfolio's underweight allocation to Continental Europe hurt performance and its sole significant holding, BGF Continental European, underperformed, up 2.56%. US stocks also outperformed, rising 3.22% in sterling, with technology stocks particularly strong, rising 7.20% following results from Nvidia, the artificial intelligence microchip designer. Within the portfolio, Polar Capital Global Technology rose 4.98%. Stocks in the UK, where voters head to the polls shortly, gained 2.43%, with small stocks strongest, up 6.23%, aided by takeover activity showing value in the sector. Within the portfolio, Artemis Special Situations and Man GLG Undervalued Assets rose 3.88% and 3.45% respectively. Chelverton UK Equity Growth, which has a small-company focus, was increased. Japanese stocks lagged, falling 0.38% in sterling partly because of yen weakness. The Japanese allocation was reduced through the partial sale of Man GLG Japan Core Alpha. Global bonds fell 0.36% in sterling but UK government bonds and sterling corporate bonds rose 0.78% and 0.91% respectively. Within the portfolio, the sterling-hedged Redwheel Asia Convertibles holding and TwentyFour Strategic Income did best, up 1.55% and 1.41% respectively. The WAY Global Balanced Portfolio rose 1.08%† in May while the sector rose 0.85%.

Financial data source: Refinitiv 31 May 2024. † E Acc shares

Portfolio breakdown*

UK fixed income

TwentyFour Strategic Income Jupiter Dynamic Bond Schroder Strategic Credit

Global fixed income

Vanguard Global Aggregate Bond (£-hedged) SPDR Bloomberg Global Aggregate Bond (£-hedged)

iShares \$ Treasury Bond 7-10 Years Redwheel Asia Convertibles (£-hedged) Legal & General Global Inflation Linked Bond (£-hedged)

Alternative

Man GLG UK Absolute Value BlackRock European Absolute Alpha CT Real Estate Equity Market Neutral

UK equity

Man GLG Undervalued Assets Artemis UK Special Situations Chelverton UK Equity Growth

Europe ex-UK equity

US equity

Fidelity Index US

Japanese equity Comgest Growth Japan

Fidelity Index Japan Pacific ex-Japan equity Man GLG Asia (ex Japan) Equity

Baillie Gifford Pacific

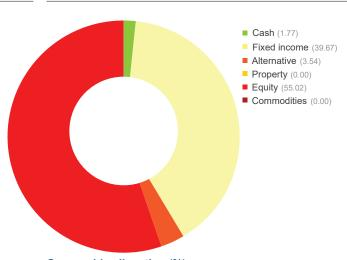
Emerging market equity

Redwheel Next Generation Emerging Markets Equity Stewart Investors Indian Subcontinent

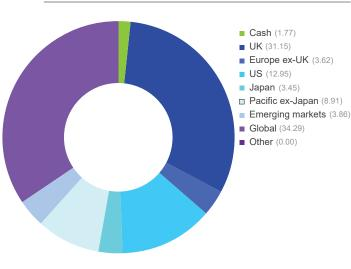
Global equity

Polar Capital Global Technology Dimensional Global Targeted Value Fidelity Index World Polar Capital Global Insurance

Asset allocation (%)







excluding cash and holdings of less than 0.25% of NAV



Investment objective & policy

The objective of the Fund is to provide long-term capital growth.

The Fund will seek to achieve its objective from an actively managed and diversified portfolio of collective investment schemes (including investment trusts) with exposure to cash, fixed interest securities, equity and equity-linked investments selected from various markets worldwide encompassing a variety of economic sectors. The Fund will typically invest between 20% and 60% of its portfolio in schemes which invest in equity securities.

The use of derivatives is not permitted but borrowing of up to 10% of the Fund's net asset value will be permitted on a temporary basis. The Fund may invest in hedged share classes of underlying funds.

Although the Fund will normally remain fully invested, the property of the Fund may consist of up to 10% cash or near cash where this may be reasonably regarded as necessary in order to enable the pursuit of the Fund's objective, the settlement of redemptions of units and the efficient management of the Fund in accordance with its objectives or other purposes which may be reasonably regarded as ancillary to the objectives of the Fund.

The Fund's benchmark is IA Mixed Investment 20-60% Shares. This represents a comparator benchmark because the Fund's performance can be compared to funds which also sit within this industry sector.

For further information including details of all share classes please visit our website at www.bromptonam.com

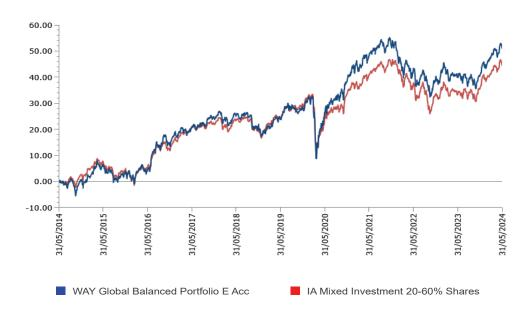
WAY Global Balanced Portfolio (continued)

A unit trust managed by Brompton Asset Management

Performance+

Percentage growth for 10 years to 31 May 2024

WAY Global Balanced Portfolio E Acc* v IA Mixed Investment 20-60% Shares



Discrete period performance (%)	Year to 31 May 2024	Year to 31 May 2023	Year to 31 May 2022	Year to 31 May 2021	Year to 31 May 2020
WAY Global Balanced Portfolio E Acc	7.55	-2.12	-3.20	16.99	2.10
IA Mixed Investment 20-60% Shares	8.43	-3.12	-2.14	13.47	0.01
Quartile ranking	3	2	3	1	2

Cumulative performance (%) to 31 May 2024	1 month	3 months	6 months	12 months	10 years
WAY Global Balanced Portfolio E Acc	1.08	2.33	7.31	7.55	51.04
IA Mixed Investment 20-60% Shares	0.85	2.55	6.61	8.43	44.78
Quartile ranking	2	3	2	3	2

^{*}Source: Lipper, NAV-NAV, sterling. The E Accumulation share class launched on 15 January 2013. Performance history prior to that date is that of the A Acc share class. The backdated performance is based upon the actual returns of the A Acc share class with no alteration for differing fee levels between these share classes.

Important information

For full details of the fund and its risks please refer to the prospectus or Key Investor Information and Supplementary Information Document, which can be found on the Brompton Asset Management website, www.bromptonam.com. The value of assets and income generated from them may fall as well as rise. Investors are unlikely to receive income and, on disposal, may not receive all their capital back. Past performance is not an indicator of future performance.

Brompton is not authorised to give investment advice. Please obtain professional advice before making an investment decision. Issued by Brompton Asset Management Ltd, which is a limited company registered in England and Wales under registered number 06866020 and is authorised and regulated by the Financial Conduct Authority. Registered office: 1 Knightsbridge Green, London, SW1X 7QA. WAY Fund Managers Limited is the unit trust manager (UTM) of the Fund and is authorised and regulated by the Financial Conduct Authority. Registered office: Cedar House, 3 Cedar Park, Cobham Road, Wimborne, Dorset, BH21 7SB.

[†] Brompton took over management of the fund on 20 December 2013.

Past performance is not an indicator of future performance.