

Investment objective

The objective of the Fund is to seek a high level of capital growth over a period of at least 5 years.

Key facts

Fund size £11.7 million IA sector **Mixed investment** 40-85% shares Base currency Sterling Valuation point Noon Launch date 17 March 2008

The fund is managed with a 0% target yield.

T Income Shares

Launch date 14 January 2013 Launch price 100p Price at 31/01/20 168.28p Minimum investment £5,000 Minimum regular savings £100pm 1.25% Investment management fee Initial charge 2% 2.30% Total expense ratio Year end 31 March 31 May Distribution date Structure OEIC SEDOL code B8F1L223 ISIN code GB00B8F1L223

T class shares are for use within the WAY IHT

E Income & Accumulation Shares

Launch date 31 December 2012 Launch price 100p E Inc price at 31/01/20 154.68p 171.90p E Acc price at 31/01/20 Minimum investment £5.000 Minimum regular savings £100pm 0.95% Investment management fee 2% Initial charge 2.00% Total expense ratio 31 March Year end Distribution date 31 May OEIC Structure Inc SEDOL code B8DRG49 GB00B8DRG498 Inc ISIN code Acc SEDOL code **B8T10T8** Acc ISIN code GB00B8T10T87

E class shares are available for direct fund investment. For information, please ring the dealing line, 01202 855856.

Previously called WAY MA Growth Portfolio. The name of the fund changed on 31 March 2019.

WAY Global Growth Portfolio*

An OEIC managed by **Brompton Asset Management**

Sean Standen Fund manager



Gill Lakin CIO

Fund manager's commentary

Global equities fell 0.59% as initial gains were eroded by fears that the coronavirus may extinguish the nascent recovery in global economic growth. Investors regained their sang froid in early February, however, after an improvement in a US manufacturing indicator and strong jobs data. Safe-haven assets rose in January, with gold and global bonds gaining 4.49% and 1.78% respectively in sterling. UK government bonds and sterling corporate bonds returned 3.86% and 2.84% respectively as the gulf between UK and European Union trade negotiators became apparent. Among the WAY Global Growth Portfolio's significant fixed income investments. Jupiter Dynamic Bond did best as it benefitted from its longer-duration holdings, returning 2,35%, but Legg Mason Western Asset Macro Opportunities Bond fell 0.28%. All the alternative holdings posted gains, with BlackRock European Absolute Alpha and Trojan doing best, rising 2.07% and 1.97% respectively. UK equities fell 3.31% and, among the portfolio's significant UK equity investments, Chelverton UK Equity Growth did best, rising 0.53%, but Schroder Recovery lagged, falling 5.96%. Japanese equities fell 1.39% in sterling and, within the portfolio's significant holdings, T Rowe Price Japanese Equity was relatively resilient, falling 1.27%, but Comgest Growth Japan lagged, down 1.81%. Equities in Asia excluding Japan underperformed, falling 3.97% in sterling, and Fidelity Asian Special Situations was conspicuously weak, down 5.52%. US technology shares were in demand, contributing to gains from Polar Capital Global Technology and Fundsmith Equity of 4.50% and 2.37% respectively. The WAY Global Growth Portfolio fell 0.81%† in January while the sector fell 0.27%.

Financial data source: Thomson Reuters 31 January 2020. † E Acc shares

Portfolio breakdown*

Cash funds

oldman Sachs ¥ Liquid Reserves

UK fixed income

Schroder Strategic Credit/Jupiter Dynamic Bond

Global Fixed Income

Goldman Sachs Global Strategic Income Bond Legg Mason Western Asset Macro Opportunities (£-hedged)/Vanguard Global Bond (£-hedged) Vanguard Global Short-Term Bond (\$-hedged) Fidelity Global Inflation Linked Bond Vanguard Global Bond (\$-hedged)

Alternative

BlackRock European Absolute Alpha Man GLG UK Absolute Value Artemis US Absolute Return (£-hedged)/Trojan F&C Real Estate Equity Long/Short Man GLG European Mid-Cap Equity Alternative

UK equity

GLG Undervalued Assets Liontrust Special Situations Majedie UK Focus/Schroder Recovery Fidelity Index UK/Chelverton UK Equity Growth Xtrackers FTSE 250/Vanguard FTSE 250 River & Mercantile UK Micro Cap Better Capital 2012/Aberforth UK Small Companies

Lindsell Train UK Equity Europe ex-UK equity

Fidelity Germany/BlackRock European Dynamic Threadneedle European Smaller Companies Fidelity Index Europe ex UK BGF Continental European/Schroder European

Fidelity Index US/iShares Core S&P 500 (£-hedged)

Japanese equity

Comgest Growth Japan T Rowe Price Japanese Equity Lindsell Train Japanese Equity

Pacific ex-Japan equity

Fidelity Asian Special Situations Schroder Asian Total Return Hermes Asia ex-Japan Equity

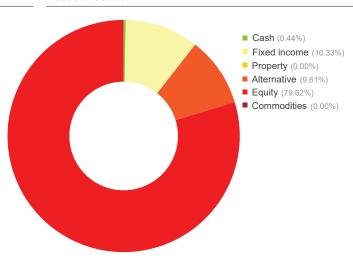
Emerging market equity

Goldman Sachs Emerging Markets Equity RWC Global Emerging Markets

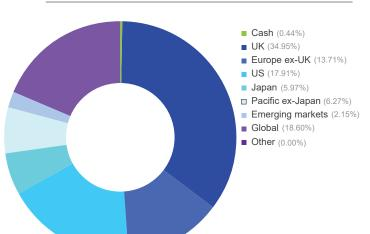
Global equity

iShares Core MSCI World Polar Capital Global Technology Polar Capital Healthcare Opportunities Lindsell Train Global Equity/Fundsmith Equity

Asset allocation



Geographic allocation



Please see overleaf for performance and other important information



Investment objective & policy

The objective of the Fund is to seek a high level of capital growth over a period of at least 5 years.

The Fund will seek to achieve its objective from an actively managed portfolio of collective investment schemes, investment trusts, other transferable securities, cash or near cash, deposits and money market instruments. The Fund will typically invest between 40% and 85% of its portfolio in equity securities.

There will be no restrictions on the underlying content of the investments held, in terms of investment type, geographical or economic sector

The use of derivatives and/or hedging transactions will be permitted in connection with the efficient portfolio management of the Fund (typically hedging, which attempts to mitigate against falls in the value of the Fund's assets and the effects of changes in currency exchange rates against the Fund's base currency, which is pounds sterling). Borrowing of up to 10% of the Fund's net asset value will be permitted.

On giving 60 days notice to Shareholders, the Fund may, in addition to its other investment powers, use derivatives and forward transactions for investment purposes. It is not intended that the use of derivatives in this way will change the risk profile of the Fund.

Subject to the above, the Fund may invest in any asset class and adopt any investment technique or strategy permitted under the rules in COLL as such rules are applied to Non-UCITS retail schemes.

The Fund's benchmark is IA Mixed investment 40-85% shares. This represents a comparator benchmark because the Fund's performance can be compared to funds which also sit within this industry sector.

For further information including details of all share classes please visit our website at www.bromptonam.com

Previously called WAY MA Growth Portfolio.
The name of the fund changed on 31 March 2019.

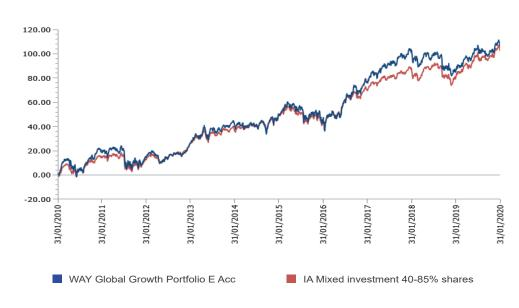
WAY Global Growth Portfolio (continued)

An OEIC managed by Brompton Asset Management

Performance+

Percentage growth for 10 years to 31 January 2020

WAY Global Growth Portfolio E Acc* v IA Mixed investment 40-85% shares††



Discrete period performance (%)	Year to 31 Jan 2020	Year to 31 Jan 2019	Year to 31 Jan 2018	Year to 31 Jan 2017	Year to 31 Jan 2016
WAY Global Growth Portfolio E Acc	11.15	-7.87	13.74	22.44	-3.04
IA Mixed investment 40-85% Shares	11.89	-3.03	9.54	18.35	-3.50
Quartile ranking	3	4	2	2	2

Cumulative performance (%) to 31 January 2020	1 month	3 months	6 months	12 months	10 years
WAY Global Growth Portfolio E Acc	-0.81	3.33	-0.40	11.15	106.52
IA Mixed investment 40-85% Shares	-0.27	3.19	1.07	11.89	102.72
Quartile ranking	3	2	3	3	3

*Source: Lipper, NAV-NAV, sterling. The E Accumulation share class launched on 31 December 2012. Performance history prior to that date is that of the B Acc share class. The backdated performance is based upon the actual returns of the B Acc share class with no alteration for differing fee levels between these share classes.

Past performance is not an indicator of future performance.

Important information

For full details of the fund and its risks please refer to the prospectus or Key Investor Information and Supplementary Information Document, which can be found on the WAY Fund Manager's website, www.wayfunds.com. The value of assets and income generated from them may fall as well as rise. Investors are unlikely to receive income and, on disposal, may not receive all their capital back. Past performance is not an indicator of future performance.

Brompton is not authorised to give investment advice. Please obtain professional advice before making an investment decision. Issued by Brompton Asset Management LLP, which is a limited liability partnership registered in England and Wales under registered number OC349309 and is authorised and regulated by the Financial Conduct Authority. Registered office: 1 Knightsbridge Green, London, SW1X 7QA. WAY Investment Services Limited is the Sponsor and Distributor of the Fund and is an appointed representative of Investment & Tax Advisory Services who is authorised and regulated by the Financial Conduct Authority. Registered Office: 3 Cedar Park, Cobham Road, Wimborne, Dorset, BH21 7SB.

[†] Brompton took over management of the fund on 1 May 2017.

^{††} Prior to October 2018, the Fund was included in the IA Flexible Investment sector. At times, this may have enabled the Fund to hold more or less equities than peers in the IA Mixed Investment 40-85% Shares sector, which may have led to better comparative performance. Our review of the comparative data does not show that there is a material difference in the performance of the respective sectors.