

#### Investment objective

The objective of the Fund is to seek a high level of capital growth over a period of at least 5 years.

#### **Key facts**

Fund size	£10.3 million
IA sector	Mixed investme
	40-85% shares
Base currency	Sterling
Valuation point	Noon
Launch date	17 March 2008

The fund is managed with a 0% target yield.

#### **T Income Shares**

Launch date 14 January 2013 Launch price 100p Price at 31/5/23 185.73p Minimum investment £5,000 Minimum regular savings £100pm 1.25% Investment management fee Initial charge 2% Total expense ratio 2.15% Year end 31 March 31 May Distribution date Structure **OEIC** SEDOL code B8F1L223 ISIN code GB00B8F1L223

T class shares are for use within the WAY IHT plans.

#### E Income & Accumulation Shares

E Income & Accumulation &	Silares
Launch date	31 December 201
Launch price	100p
E Inc price at 31/5/23	172.44p
E Acc price at 31/5/23	191.63p
Minimum investment	£5,000
Minimum regular savings	£100pm
Investment management fee	0.95%
Initial charge	2%
Total expense ratio	1.85%
Year end	31 March
Distribution date	31 May
Structure	OEIC
Inc SEDOL code	B8DRG49
Inc ISIN code	GB00B8DRG498
Acc SEDOL code	B8T10T8
Acc ISIN code	GB00B8T10T87

E class shares are available for direct fund investment. For information, please ring the dealing line, 01202 855856.

# WAY Global Growth Portfolio

An OEIC managed by Brompton Asset Management

Sean Standen Fund manager



Gill Lakin

#### Fund manager's commentary

Global equities rose 0.40% in sterling, buoyed by US stocks, up 1.85%. US technology stocks were particularly strong, rising 12.18% in sterling as Nvidia, a supplier of artificial intelligence hardware and software, announced better-than-expected results. Polar Capital Global Technology was the WAY Global Growth Portfolio's strongest performer, rising 13.76%. The other significant global equity investments underperformed, however, with the iShares Gold Producers exchange-traded fund (ETF) doing worst, down 7.10%. The Federal Reserve increased its official interest rate by a quarter percentage point to 5-5.25% and implied this might be its last increase in the short term. Growth stocks benefited, rising 3.47% in sterling while value stocks fell 2.83%. Global bonds fell 0.57% in sterling. UK inflation, dropping from 10.1% to 8.7%, disappointed investors. In response, UK government bonds and sterling investment grade corporate bonds fell 3.83% and 2.38% respectively but high-yield bonds returned 0.35%. Within the portfolio, the sterling-hedged Redwheel Asia Convertibles holding fell 0.95% but Schroder Strategic Credit rose 0.50%. UK stocks fell 5.00% but all UK equity holdings outperformed, with Liontrust UK Smaller Companies most resilient, down only 0.11%. Equities in Asia excluding Japan and emerging markets fell 0.43% and 0.26% respectively in sterling, dragged lower by Chinese stocks, down 7.12% on fears the stimulus from the end of zero-Covid-19 policies would prove short-lived. Within the portfolio, Stewart Investors Indian Subcontinent outperformed, rising 6.08%, but Man GLG Asia (ex Japan) Equity lagged, down 2.42%. The WAY Global Growth Portfolio rose 0.77%† in May while the sector fell 0.71%.

Financial data source: Refinitiv 31 May 2023. E Acchares

#### Portfolio breakdown\*

#### UK fixed income

TwentyFour Strategic Income Jupiter Dynamic Bond Schroder Strategic Credit

# Global Fixed Income

Redwheel Asia Convertibles (£-hedged) SPDR Bloomberg Global Aggregate Bond (£-hedged)

# Alternative

Trojan

Man GLG UK Absolute Value BlackRock European Absolute Alpha CT Real Estate Equity Market Neutral

## UK equity

Artemis UK Special Situations Man GLG Undervalued Assets Chelverton UK Equity Growth Liontrust UK Smaller Compaies Fidelity Index UK Lindsell Train UK Equity

#### Europe ex-UK equity

BGF Continental European

Janus Henderson European Smaller Companies Lightman European

BlackRock European Dynamic

#### US equity

Fidelity Index US

# Japanese equity Comgest Growth Japan

Baillie Gifford Japanese Smaller Companies Lindsell Train Japanese Equity Man GLG Japan CoreAlpha

#### Pacific ex-Japan equity

Man GLG Asia (ex Japan) Equity

# Emerging market equity

Baillie Gifford Emerging Markets Growth Redwheel Global Emerging Markets Stewart Investors Indian Subcontinent Goldman Sachs Emerging Markets Equity

## Global equity

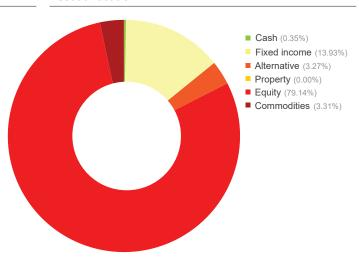
Polar Capital Global Technology Polar Capital Global Insurance iShares Gold Producers First Sentier Global Listed Infrastructure Dimensional Global Targeted Value

#### Commodities

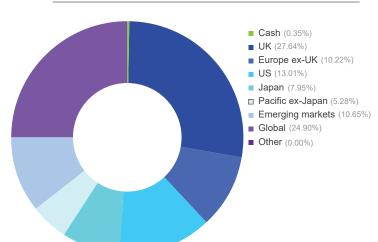
Shares Physical Gold

\* excluding cash and holdings of less than 0.25%

#### **Asset allocation**



# Geographic allocation





## Investment objective & policy

The objective of the Fund is to seek a high level of capital growth over a period of at least 5 years.

The Fund will seek to achieve its objective from an actively managed portfolio of collective investment schemes, investment trusts, other transferable securities, cash or near cash, deposits and money market instruments. The Fund will typically invest between 40% and 85% of its portfolio in equity securities.

There will be no restrictions on the underlying content of the investments held, in terms of investment type, geographical or economic sector

The use of derivatives and/or hedging transactions will be permitted in connection with the efficient portfolio management of the Fund (typically hedging, which attempts to mitigate against falls in the value of the Fund's assets and the effects of changes in currency exchange rates against the Fund's base currency, which is pounds sterling). Borrowing of up to 10% of the Fund's net asset value will be permitted.

On giving 60 days notice to Shareholders, the Fund may, in addition to its other investment powers, use derivatives and forward transactions for investment purposes. It is not intended that the use of derivatives in this way will change the risk profile of the Fund.

Subject to the above, the Fund may invest in any asset class and adopt any investment technique or strategy permitted under the rules in COLL as such rules are applied to Non-UCITS retail schemes.

The Fund's benchmark is IA Mixed investment 40-85% shares. This represents a comparator benchmark because the Fund's performance can be compared to funds which also sit within this industry sector.

For further information including details of all share classes please visit our website at www.bromptonam.com

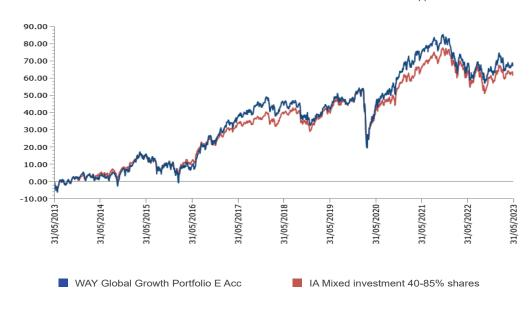
# WAY Global Growth Portfolio (continued)

An OEIC managed by Brompton Asset Management

#### Performance+

Percentage growth for 10 years to 31 May 2023

WAY Global Growth Portfolio E Acc\* v IA Mixed investment 40-85% shares††



Discrete period performance (%)	Year to 31 May 2023	Year to 31 May 2022	Year to 31 May 2021	Year to 31 May 2020	Year to 31 May 2019
WAY Global Growth Portfolio E Acc	-0.48	-3.40	20.78	1.49	-1.39
IA Mixed investment 40-85% Shares	-1.63	-0.86	17.21	1.07	0.46
Quartile ranking	2	4	1	3	3

Cumulative performance (%) to 31 May 2023	1 month	3 months	6 months	12 months	10 years
WAY Global Growth Portfolio E Acc	0.77	-0.79	1.76	-0.48	67.74
IA Mixed investment 40-85% Shares	-0.71	-0.95	0.70	-1.63	61.83
Quartile ranking	1	2	2	2	2

\*Source: Lipper, NAV-NAV, sterling. The E Accumulation share class launched on 31 December 2012. Performance history prior to that date is that of the B Acc share class. The backdated performance is based upon the actual returns of the B Acc share class with no alteration for differing fee levels between these share classes.

Past performance is not an indicator of future performance.

### Important information

For full details of the fund and its risks please refer to the prospectus or Key Investor Information and Supplementary Information Document, which can be found on the WAY Fund Manager's website, www.wayfunds.com. The value of assets and income generated from them may fall as well as rise. Investors are unlikely to receive income and, on disposal, may not receive all their capital back. Past performance is not an indicator of future performance.

Brompton is not authorised to give investment advice. Please obtain professional advice before making an investment decision. Issued by Brompton Asset Management Ltd, which is a limited company registered in England and Wales under registered number 06866020 and is authorised and regulated by the Financial Conduct Authority. Registered office: 1 Knightsbridge Green, London, SW1 7QA. WAY Fund Managers Limited is the authorised corporate director (ACD) of the Fund and is authorised and regulated by the Financial Conduct Authority. Registered office: Cedar House, 3 Cedar Park, Cobham Road, Wimborne, Dorset, BH21 7SB.

<sup>†</sup> Brompton took over management of the fund on 1 May 2017.

<sup>††</sup> Prior to October 2018, the Fund was included in the IA Flexible Investment sector. At times, this may have enabled the Fund to hold more or less equities than peers in the IA Mixed Investment 40-85% Shares sector, which may have led to better comparative performance. Our review of the comparative data does not show that there is a material difference in the performance of the respective sectors.