ASSET MANAGEMENT

Investment objective

The objective of the Fund is to seek a high level of capital growth over a period of at least 5 years.

Key facts

Fund size	£10.1 million
IA sector	Mixed investme
	40-85% shares
Base currency	Sterling
Valuation point	Noon
Launch date	17 March 2008

The fund is managed with a 0% target yield.

T Income Shares

Launch date 14 January 2013 Launch price 100p Price at 31/10/22 176.42p Minimum investment £5,000 Minimum regular savings £100pm 1.25% Investment management fee Initial charge 2% 2.29% Total expense ratio Year end 31 March 31 May Distribution date Structure **OEIC** SEDOL code B8F1L223 ISIN code GB00B8F1L223

T class shares are for use within the WAY IHT plans.

E Income & Accumulation Shares

E Income & Accumulation &	Jilaies
Launch date	31 December 201
Launch price	100p
E Inc price at 31/10/22	163.51p
E Acc price at 31/10/22	181.70p
Minimum investment	£5,000
Minimum regular savings	£100pm
Investment management fee	0.95%
Initial charge	2%
Total expense ratio	1.99%
Year end	31 March
Distribution date	31 May
Structure	OEIC
Inc SEDOL code	B8DRG49
Inc ISIN code	GB00B8DRG498
Acc SEDOL code	B8T10T8
Acc ISIN code	GB00B8T10T87

E class shares are available for direct fund investment. For information, please ring the dealing line, 01202 855856.

WAY Global Growth Portfolio

An OEIC managed by **Brompton Asset Management**

Sean Standen Fund manager



Gill Lakin CIO

Fund manager's commentary

Global equities gained 2.83% in sterling but equities in Asia excluding Japan and emerging markets fell 8.95% and 6.04% respectively, with Chinese equities conspicuously weak, falling 19.34% as Beijing maintained its zero-Covid-19 policy. Within the WAY Global Growth Portfolio, Schroder Asian Total Return and Baillie Gifford Pacific fell 4.94% and 8.71% respectively. By contrast, US stocks outperformed, up 4.81% in sterling. Among significant global equity holdings, Dimensional Global Targeted Value and Polar Capital Global Insurance did best, up 7.58% and 7.37% respectively, but Polar Capital Global Technology and First Sentier Global Listed Infrastructure fell 2.17% and 1.92% respectively. Sterling rose 3.14% against the dollar as the new prime minister, Rishi Sunak, promised fiscal discipline. UK government bonds and sterling investment grade corporate and highyield bonds rose 3.84%, 4.63% and 2.47% respectively. Among significant holdings, the sterling-hedged Redwheel Asia Convertibles and Vanguard US Government Bond holdings fell 2.00% and 1.39% respectively while Schroder Strategic Credit rose 0.91%. UK stocks gained 2.96%. Man GLG Undervalued Assets and Liontrust Special Situations rose 5.05% and 3.87% respectively but Lindsell Train UK Equity rose only 0.24%. In Japan, where equities fell 0.77% in sterling, Lindsell Train Japanese Equity and Baillie Gifford Japanese Smaller Companies fell 7.34% and 3.41% respectively. Among alternative holdings, Man GLG UK Absolute Value gained 0.45% but BlackRock European Absolute Alpha fell 0.69%. With gold weak, the iShares Physical Gold exchange-traded commodity fell 4.95%. The WAY Global Growth Portfolio fell 1.66%† in October while the sector rose 0.58% Financial data source: Refinitiv 31 October 2022. E Acchares

Portfolio breakdown*

UK fixed income

Schroder Strategic Credit Janus Henderson Strategic Bond

Global Fixed Income

Vanguard Global Aggregate Bond (£-hedged) Vanguard US Government Bond (£-hedged) Redwheel Asia Convertibles (£-hedged)

Alternative

Man GLG UK Absolute Value CT Real Estate Equity Market Neutral BlackRock European Absolute Alpha

UK equity

Fidelity Index UK

Man GLG Undervalued Assets Liontrust Special Situations Lindsell Train UK Equity

Europe ex-UK equity

Janus Henderson European Smaller Companies Lightman European BlackRock European Dynamic

US equity

Fidelity Index US

Japanese equity

Man GLG Japan CoreAlpha Lindsell Train Japanese Equity Baillie Gifford Japanese Smaller Companies

Pacific ex-Japan equity

Schroder Asian Total Return Baillie Gifford Pacific

Global equity

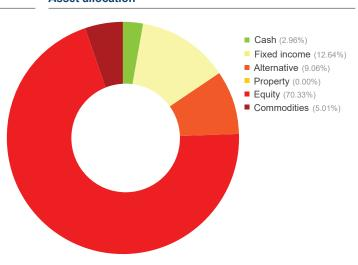
SPDR MSCI World Health Care Polar Capital Global Insurance Polar Capital Global Technology First Sentier Global Listed Infrastructure Dimensional Global Targeted Value Fidelity Index World iShares Gold Producers

Commodities

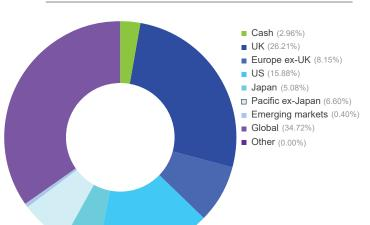
iShares Physical Gold

* excluding cash and holdings of less than 0.25%

Asset allocation



Geographic allocation





Investment objective & policy

The objective of the Fund is to seek a high level of capital growth over a period of at least 5 years.

The Fund will seek to achieve its objective from an actively managed portfolio of collective investment schemes, investment trusts, other transferable securities, cash or near cash, deposits and money market instruments. The Fund will typically invest between 40% and 85% of its portfolio in equity securities.

There will be no restrictions on the underlying content of the investments held, in terms of investment type, geographical or economic sector

The use of derivatives and/or hedging transactions will be permitted in connection with the efficient portfolio management of the Fund (typically hedging, which attempts to mitigate against falls in the value of the Fund's assets and the effects of changes in currency exchange rates against the Fund's base currency, which is pounds sterling). Borrowing of up to 10% of the Fund's net asset value will be permitted.

On giving 60 days notice to Shareholders, the Fund may, in addition to its other investment powers, use derivatives and forward transactions for investment purposes. It is not intended that the use of derivatives in this way will change the risk profile of the Fund.

Subject to the above, the Fund may invest in any asset class and adopt any investment technique or strategy permitted under the rules in COLL as such rules are applied to Non-UCITS retail schemes.

The Fund's benchmark is IA Mixed investment 40-85% shares. This represents a comparator benchmark because the Fund's performance can be compared to funds which also sit within this industry sector.

For further information including details of all share classes please visit our website at www.bromptonam.com

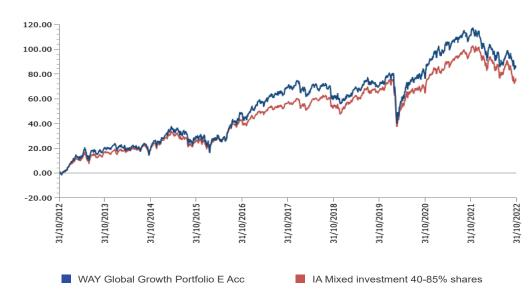
WAY Global Growth Portfolio (continued)

An OEIC managed by Brompton Asset Management

Performance+

Percentage growth for 10 years to 31 October 2022

WAY Global Growth Portfolio E Acc* v IA Mixed investment 40-85% shares††



Discrete period performance (%)	Year to 31 Oct 2022	Year to 31 Oct 2021	Year to 31 Oct 2020	Year to 31 Oct 2019	Year to 31 Oct 2018
WAY Global Growth Portfolio E Acc	-11.71	19.51	3.51	6.61	-5.57
IA Mixed investment 40-85% Shares	-10.56	19.96	-0.91	8.20	-1.72
Quartile ranking	3	3	1	4	4

Cumulative performance (%) to 31 October 2022	1 month	3 months	6 months	12 months	10 years
WAY Global Growth Portfolio E Acc	-1.66	-3.13	-5.88	-11.71	86.43
IA Mixed investment 40-85% Shares	0.58	-4.89	-6.81	-10.56	76.65
Quartile ranking	4	1	2	3	2

*Source: Lipper, NAV-NAV, sterling. The E Accumulation share class launched on 31 December 2012. Performance history prior to that date is that of the B Acc share class. The backdated performance is based upon the actual returns of the B Acc share class with no alteration for differing fee levels between these share classes.

Past performance is not an indicator of future performance.

Important information

For full details of the fund and its risks please refer to the prospectus or Key Investor Information and Supplementary Information Document, which can be found on the WAY Fund Manager's website, www.wayfunds.com. The value of assets and income generated from them may fall as well as rise. Investors are unlikely to receive income and, on disposal, may not receive all their capital back. Past performance is not an indicator of future performance.

Brompton is not authorised to give investment advice. Please obtain professional advice before making an investment decision. Issued by Brompton Asset Management Ltd, which is a limited company registered in England and Wales under registered number 06866020 and is authorised and regulated by the Financial Conduct Authority. Registered office: 1 Knightsbridge Green, London, SW1 7QA. WAY Investment Services timited is the Distributor of the Fund and is an appointed representative of Investment & Tax Advisory services who is authorised and regulated by the Financial Conduct Authority. Registered office: Cedar House, 3 Cedar Park, Cobham Road, Wimborne, Dorset, BH21 7SB.

[†] Brompton took over management of the fund on 1 May 2017.

^{††} Prior to October 2018, the Fund was included in the IA Flexible Investment sector. At times, this may have enabled the Fund to hold more or less equities than peers in the IA Mixed Investment 40-85% Shares sector, which may have led to better comparative performance. Our review of the comparative data does not show that there is a material difference in the performance of the respective sectors.