29 February 2020



Investment objective

The objective of the Fund is to seek a high level of capital growth over a period of at least 5 years.

Key facts

Fund size	£11.1 million		
IA sector	Mixed investment		
	40-85% shares		
Base currency	Sterling		
Valuation point	Noon		
Launch date	17 March 2008		

The fund is managed with a 0% target yield.

T Income Shares	
Launch date	14 January 2013
Launch price	100p
Price at 29/02/20	160.42p
Minimum investment	£5,000
Minimum regular savings	£100pm
Investment management fee	1.25%
Initial charge	2%
Total expense ratio	2.30%
Year end	31 March
Distribution date	31 May
Structure	OEIC
SEDOL code	B8F1L223
ISIN code	GB00B8F1L223

T class shares are for use within the WAY IHT plans.

E Income & Accumulation Shares

· · · · · · · ·	
Launch date	31 December 2012
Launch price	100p
E Inc price at 29/02/20	147.49p
E Acc price at 29/02/20	163.90p
Minimum investment	£5,000
Minimum regular savings	£100pm
Investment management fee	0.95%
Initial charge	2%
Total expense ratio	2.00%
Year end	31 March
Distribution date	31 May
Structure	OEIC
Inc SEDOL code	B8DRG49
Inc ISIN code	GB00B8DRG498
Acc SEDOL code	B8T10T8
Acc ISIN code	GB00B8T10T87

E class shares are available for direct fund investment. For information, please ring the dealing line, 01202 855856.

WAY Global Growth Portfolio[#]

An OEIC managed by Brompton Asset Management

Fund manager's commentary



Sean Standen Fund manager Gill Lakin CIO

Global equities fell 5.09% while global bonds rose 3.90% in sterling as the spread of the coronavirus threatened global economic disruption. Sterling fell against the yen, dollar and euro by 3.57%, 3.10% and 2.24% respectively as European Union officials set out their mandate for the impending trade talks. UK equities fell 9.10% but may be supported by a 4.7% historic dividend yield. Amongst the WAY Flexible Global Growth Portfolio's UK equity holdings, Liontrust Special Situations was most resilient, falling 7.99%, but Aberforth UK Smaller Companies fell 11.13%. Schroder Recovery was sold. UK government bonds returned 1.38% but sterling corporate bonds fell 0.77% as risk aversion increased. Among the portfolio's significant holdings, Schroder Strategic Credit fell 0.85% but Jupiter Dynamic Bond returned 0.86%. Within the global equity allocation, the Polar Capital holdings, Global Technology and Healthcare Opportunities, outperformed, falling 0.48% and 3.10% respectively. Japanese stocks fell 6.95% in sterling as leading indicators for manufacturing and services pointed to falling economic growth. Comgest Growth Japan outperformed, falling 6.56%, but T Rowe Price Japanese Equity and lagged, down 7.33%. Nippon Active Value was added to the portfolio. Equities in Asia excluding Japan gained 0.24% in sterling. Within the portfolio, Fidelity Asian Special Situations rose 0.32% but Hermes Asia ex-Japan Equity fell 4.59%. Emerging market equities outperformed, falling 2.23% in sterling, but Goldman Sachs Emerging Markets Equity lagged, falling 3.96%. The WAY Flexible Global Growth Portfolio fell 4.65%† in February while the sector fell 4.46%.

Financial data source: Thomson Reuters 29 February 2020. + E Acc shares

Portfolio breakdown*

UK fixed income Schroder Strategic Credit Jupiter Dynamic Bond Global Fixed Income Goldman Sachs Global Strategic Income Bond Legg Mason Western Asset Macro Opportunities (c-hedged) Alternative

BlackRock European Absolute Alpha Man GLG UK Absolute Value Artemis US Absolute Return (£-hedged) Trojan

UK equity

GLG Undervalued Assets Majedie UK Focus Liontrust Special Situations Chelverton UK Equity Growth Xtrackers FTSE 250 Vanguard FTSE 250 River & Mercantile UK Micro Cap

Europe ex-UK equity

Fidelity Germany BlackRock European Dynamic Threadneedle European Smaller Companies Fidelity Index Europe ex UK

US equity iShares Core S&P 500 (£-hedged) Fidelity Index US

Japanese equity

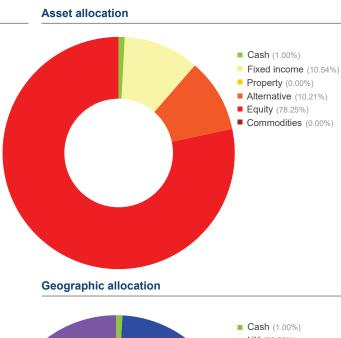
Comgest Growth Japan T Rowe Price Japanese Equity Nippon Active Value

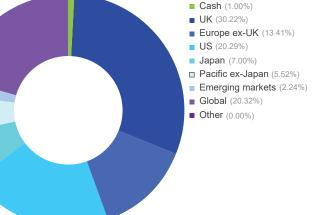
Pacific ex-Japan equity Fidelity Asian Special Situations Schroder Asian Total Return

Emerging market equity Goldman Sachs Emerging Markets Equity Global equity

Fundsmith Equity iShares Core MSCI World Polar Capital Global Technology Polar Capital Healthcare Opportunities

* excluding cash and holdings of less than 0.25% of NAV





Previously called WAY MA Growth Portfolio. The name of the fund changed on 31 March 2019.

BROMPTON ASSET MANAGEMENT

Investment objective & policy

The objective of the Fund is to seek a high level of capital growth over a period of at least 5 years.

The Fund will seek to achieve its objective from an actively managed portfolio of collective investment schemes, investment trusts, other transferable securities, cash or near cash, deposits and money market instruments. The Fund will typically invest between 40% and 85% of its portfolio in equity securities.

There will be no restrictions on the underlying content of the investments held, in terms of investment type, geographical or economic sector.

The use of derivatives and/or hedging transactions will be permitted in connection with the efficient portfolio management of the Fund (typically hedging, which attempts to mitigate against falls in the value of the Fund's assets and the effects of changes in currency exchange rates against the Fund's base currency, which is pounds sterling). Borrowing of up to 10% of the Fund's net asset value will be permitted.

On giving 60 days notice to Shareholders, the Fund may, in addition to its other investment powers, use derivatives and forward transactions for investment purposes. It is not intended that the use of derivatives in this way will change the risk profile of the Fund.

Subject to the above, the Fund may invest in any asset class and adopt any investment technique or strategy permitted under the rules in COLL as such rules are applied to Non-UCITS retail schemes.

The Fund's benchmark is IA Mixed investment 40-85% shares. This represents a comparator benchmark because the Fund's performance can be compared to funds which also sit within this industry sector.

For further information including details of all share classes please visit our website at www.bromptonam.com

Previously called WAY MA Growth Portfolio. The name of the fund changed on 31 March 2019.

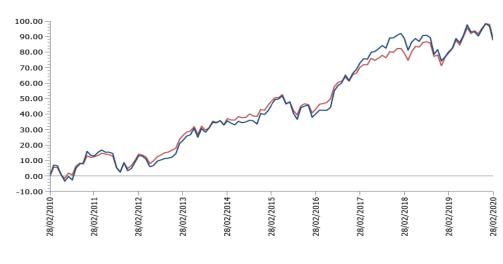
WAY Global Growth Portfolio[#](continued)

An OEIC managed by Brompton Asset Management

Performance+

Percentage growth for 10 years to 29 February 2020

WAY Global Growth Portfolio E Acc* v IA Mixed investment 40-85% shares ++



WAY Global Growth Portfolio E Acc

IA Mixed investment 40-85% shares

Discrete period performance (%)	Year to 29 Feb 2020	Year to 28 Feb 2019	Year to 28 Feb 2018	Year to 28 Feb 2017	Year to 29 Feb 2016
WAY Global Growth Portfolio E Acc	4.16	-4.66	9.23	23.45	-4.02
IA Mixed investment 40-85% Shares	5.37	-0.03	5.42	19.09	-3.61
Quartile ranking	3	4	2	2	3
Cumulative performance (%) to 29 February 2020	1 month	3 months	6 months	12 months	10 years
WAY Global Growth Portfolio E Acc	-4.65	-3.63	-2.82	4.16	87.62
IA Mixed investment 40-85% Shares	-4.46	-3.27	-1.50	5.37	89.06

*Source: Lipper, NAV-NAV, sterling. The E Accumulation share class launched on 31 December 2012. Performance history prior to that date is that of the B Acc share class. The backdated performance is based upon the actual returns of the B Acc share class with no alteration for differing fee levels between these share classes.

3

3

3

3

3

+ Brompton took over management of the fund on 1 May 2017.

†† Prior to October 2018, the Fund was included in the IA Flexible Investment sector. At times, this may have enabled the Fund to hold more or less equities than peers in the IA Mixed Investment 40-85% Shares sector, which may have led to better comparative performance. Our review of the comparative data does not show that there is a material difference in the performance of the respective sectors.

Past performance is not an indicator of future performance.

Important information

Quartile ranking

For full details of the fund and its risks please refer to the prospectus or Key Investor Information and Supplementary Information Document, which can be found on the WAY Fund Manager's website, www.wayfunds.com. The value of assets and income generated from them may fall as well as rise. Investors are unlikely to receive income and, on disposal, may not receive all their capital back. Past performance is not an indicator of future performance.

Brompton is not authorised to give investment advice. Please obtain professional advice before making an investment decision. Issued by Brompton Asset Management LLP, which is a limited liability partnership registered in England and Wales under registered number OC349309 and is authorised and regulated by the Financial Conduct Authority. Registered office: 1 Knightsbridge Green, London, SW1X 7QA. WAY Investment Services Limited is the Sponsor and Distributor of the Fund and is an appointed representative of Investment & Tax Advisory Services who is authorised and regulated by the Financial Conduct Authority. Registered Office: 3 Cedar Park, Cobham Road, Wimborne, Dorset, BH21 7SB.