

Investment objective

# BROMPTON ASSET MANAGEMENT

28 February 2025





# WAY Global Growth Portfolio

An OEIC managed by Brompton Asset Management

### Fund manager's commentary

## Key facts

IA Mixed investment IA sector and benchmark

£8.9 million

The objective of the Fund is to seek a high level of

capital growth over a period of at least 5 years

40-85% Sterling Base currency

Noon Valuation point

17 March 2008 Launch date

Structure OFIC Year end 31 March Distribution date 31 May

The fund is managed with a 0% target yield.

### T Income Shares

Fund size

14 January 2013 Launch date Launch price Price at 28 February 2025 213.64p £5,000 Minimum investment 1.25% Investment management fee Total expense ratio 2 20% SEDOL code B8F1L223 GB00B8F1L223 ISIN code

T class shares are only available to existing WAY Trustees Limited (WTL) IHT plan investors.

### E Income & Accumulation Shares

Launch date 31 December 2012 Launch price 100n E Inc price at 28 Feb 2025 199.39p E Acc price at 28 Feb 2025 221.58p Minimum investment £5,000 Investment management fee 0.95% 1.90% Total expense ratio Inc SEDOL code **B8DRG49** GB00B8DRG498 Inc ISIN code Acc SEDOL code B8T10T8 GB00B8T10T87 Acc ISIN code E class shares are available for direct fund investment. For information, please ring the dealing line, 01202 855856.

### C Income Shares

Launch date 1 November 2022 Launch price Price at 28 February 2025 121.92p Minimum investment £5,000 Investment management fee 0.65% 1.60% Total expense ratio SEDOL code BONKEG9 ISIN code GROOR ONKERS C class shares are available for WTL investors paying trust fees directly to WTL.

Global equities fell 1.89% in sterling on trade war fears, with US stocks even weaker, down 2.61%. US technology stocks fell 4.67% in sterling and Polar Capital Global Technology was the WAY Global Growth Portfolio's weakest global holding, down 7.81%. The iShares S&P 500 Equal Weight exchange-traded fund (ETF) outperformed, however, falling only 1.97% because of its relatively-modest technology weighting. The Bank of England cut Bank Rate by a quarter percentage point to 4.5%. UK government bonds and global bonds rose 0.94% and 0.09% in sterling respectively. Within the portfolio, the sterling-hedged Vanguard Global Aggregate Bond holding and TwentyFour Strategic Income rose 1.42% and 1.17% respectively. UK stocks outperformed, up 1.43%, but smaller companies, with their greater domestic sensitivity, fell 4.14%. The iShares FTSE 100 ETF, which holds London's largest stocks, rose 1.98% but Artemis UK Special Situations, which holds small and medium-sized companies, rose only 0.05%. Artemis UK Growth and the Xtrackers FTSE100 ETF were added to the UK equity allocation. Stocks in Europe excluding the UK also outperformed, rising 2.37% in sterling as investors warmed to the European Central Bank's forecast of benign inflation. Lightman European, which has a value-oriented investment style, rose 1.83%. Equities in emerging markets and Asia excluding Japan fell 0.82% and 0.28% respectively in sterling. Within the portfolio, Man Asia (ex Japan) Equity rose 5.29% but Stewart Investors Indian Subcontinent fell 12.70%, lagging the Indian market's 9.21% fall in sterling. The WAY Global Growth Portfolio fell 0.81% in February while the sector fell 1.21%.

Financial data source: Refinitiv 28 February 2025 † E Acc shares

### Portfolio breakdown \*

### **UK fixed income** entyFour Strategic Income

Global fixed income

imco Global Low Duration Real Return (£-hedged) Vanguard Global Aggregate Bond (£-hedged)

### Alternative

Man UK Absolute Value CT Real Estate Equity Market Neutral

UK equity iShares FTSE 100 Artemis UK Special Situations Xtrackers FTSE 100 Artemis UK Growth

US equity iShares Core S&P 500 iShares S&P 500 Equal Weight Fidelity Index US

### Europe ex-UK equity

Japanese equity Comgest Growth Jap Nippon Active Value

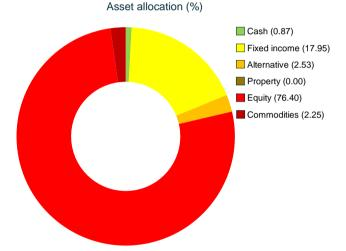
### Pacific ex-Japan equity

### Emerging market equity

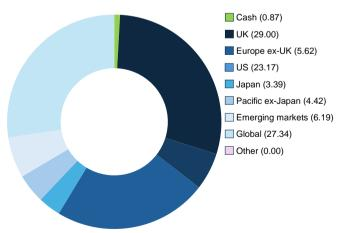
Redwheel Next Generation Emerging Markets Equity Goldman Sachs Emerging Markets Equity Mobius Investment Trust Stewart Investment Trust Stewart Investors Indian Subcontinent

Global equity Dimensional Global Targeted Value Xtrackers MSCI World First Sentier Global Listed Infrastructure Polar Capital Global Insurance Polar Capital Global Technology iShares Core MSCI World

Commodity
: Chares Physical Gold







<sup>\*</sup>excluding cash and holdings of less than 0.25% of NAV

Please see overleaf for performance and other important information

### Investment objective & policy

The objective of the Fund is to seek a high level of capital growth over a period of at least 5 years.

The Fund will seek to achieve its objective from an actively managed portfolio of collective investment schemes, investment trusts, other transferable securities, cash or near cash, deposits and money market instruments. The Fund will typically invest between 40% and 85% of its portfolio in equity securities.

There will be no restrictions on the underlying content of the investments held, in terms of investment type, geographical or economic sector.

The use of derivatives and/or hedging transactions will be permitted in connection with the efficient portfolio management of the Fund (typically hedging, which attempts to mitigate against falls in the value of the Fund's assets and the effects of changes in currency exchange rates against the Fund's base currency, which is pounds sterling). Borrowing of up to 10% of the Fund's net asset value will be permitted.

On giving 60 days notice to Shareholders, the Fund may, in addition to its other investment powers, use derivatives and forward transactions for investment purposes. It is not intended that the use of derivatives in this way will change the risk profile of the Fund.

Subject to the above, the Fund may invest in any asset class and adopt any investment technique or strategy permitted under the rules in COLL as such rules are applied to Non-UCITS retail schemes.

The Fund's benchmark is IA Mixed investment 40-85% shares. This represents a comparator benchmark because the Fund's performance can be compared to funds which also sit within this industry sector.

For further information including details of all share classes please visit our website at www.bromptonam.com

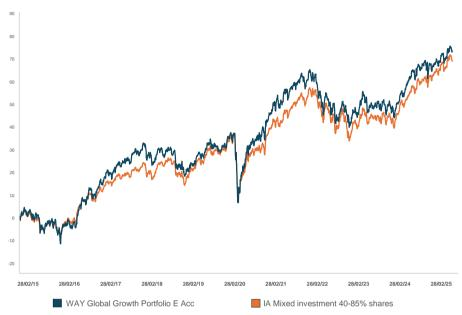
### WAY Global Growth Portfolio (continued)

An OEIC managed by Brompton Asset Management

### Performance†

Percentage growth, 28 February 2015 to 28 February 2025

WAY Global Growth Portfolio E Acc\* v IA Mixed investment 40-85% ††



Source: LSEG Lipper, NAV-NAV, sterling, net income reinvested Past performance is not an indicator of future performance

Discrete period performance (%)	Year to 28 Feb 2025	Year to 29 Feb 2024	Year to 28 Feb 2023	Year to 28 Feb 2022	Year to 28 Feb 2021	Year to 29 Feb 2020	Year to 28 Feb 2019
WAY Global Growth Portfolio E Acc	7.89	6.33	0.20	0.67	16.83	4.16	-4.66
IA Mixed investment 40-85%	9.82	6.26	-1.13	4.30	10.65	5.15	-0.03
Quartile ranking	4	3	2	4	1	3	4

Cumulative performance (%) to 28 February 2025	1 month	3 months	1 year	3 years	5 years	10 years	Since launch
WAY Global Growth Portfolio E Acc	-0.81	1.02	7.89	14.95	35.19	73.73	149.60
IA Mixed investment 40-85%	-1.21	0.92	9.82	15.38	33.15	69.39	159.83
Quartile ranking	2	3	4	3	2	2	4

\*Source: LSEG Lipper, NAV-NAV, sterling. The E Accumulation share class launched on 31 December 2012. Performance history prior to that date is that of the B Acc share class. The backdated performance is based upon the actual returns of the B Acc share class with no alteration for differing fee levels between these share classes. † Brompton took over management of the fund on 1 May 2017. †† Prior to October 2018, the Fund was included in the IA Flexible Investment sector. At times, this may have enabled the Fund to hold more or less equities than peers in the IA Mixed Investment 40-85% Shares sector, which may have led to better comparative performance. Our review of the comparative data does not show that there is a material difference in the performance of the respective sectors.

Past performance is not an indicator of future performance.

### Important Information

For full details of the fund and its risks please refer to the prospectus or Key Investor Information and Supplementary Information Document, which can be found on the Brompton Asset Management website, www.bromptonam.com. The value of assets and income generated from them may fall as well as rise. Investors are unlikely to receive income and, on disposal, may not receive all their capital back. Past performance is not an indicator of future performance.

Brompton is not authorised to give investment advice. Please obtain professional advice before making an investment decision. Issued by Brompton Asset Management Ltd, which is a limited company registered in England and Wales under registered number 06866020 and is authorised and regulated by the Financial Conduct Authority, firm reference number 942254. Registered office: 1 Knightsbridge Green, London, SW1X 7QA. WAY Fund Managers Limited is the authorised corporate director (ACD) of the Fund and is authorised and regulated by the Financial Conduct Authority. Registered office: Cedar House, 3 Cedar Park, Cobham Road, Wimborne, Dorset, BH21 7SB.