

BROMPTON ASSET MANAGEMENT

30 November 2024



Fund manager



The objective of the Fund is to seek a high level of capital growth over a period of at least 5 years

Investment objective WAY Global Growth Portfolio

An OEIC managed by Brompton Asset Management

Fund manager's commentary

Global equities and bonds rose 4.97% and 1.49% in sterling respectively as investors celebrated the Republicans' clean sweep in the presidential and congressional elections. Donald Trump promised 25% tariffs on goods from Mexico and Canada and 35% from China. Trump's policies may prove inflationary, leading to a stronger dollar and interest rates remaining higher for longer, but US stocks outperformed, rising 7.09% in sterling on hopes of tax cuts and deregulation. The WAY Global Growth Portfolio's US equity allocation increased through the purchase of the iShares S&P 500 Equal Weight exchange-traded fund (ETF). This holds equal amounts of America's largest 500 stocks unlike conventional market value-weighted passive investments, which are currently dominated by large technology companies. Equities in emerging markets and Asia excluding Japan lagged, down 2.48% and 2.17% respectively in sterling. Stewart Investors Indian Subcontinent and Redwheel Next Generation Emerging Markets Equity outperformed, however, rising 1.32% and 0.43% respectively. Within the global equity allocation, Polar Capital Global Insurance did best, rising 8.79%. Commercial insurers are benefitting from attractive returns on cash and higher insurance premia because of a scarcity of underwriting capital and increased natural disasters. Polar Capital Global Technology also outperformed, up 6.59%, but the iShares Physical Gold exchange-traded commodity fell 1.93% as investors took profits on gold. Within the bond allocation, inflation protection was increased through the addition to the sterling-hedged Fidelity Global Inflation-Linked Bond holding while Janus Henderson Strategic Bond was reduced. The WAY Global Growth Portfolio rose 1.96% in November while the sector rose 2.42%.

Financial data source: Refinitiv 30 November 2024 † E Acc shares

Key facts

£8.9 million Fund size

IA Mixed investment IA sector and benchmark 40-85%

Sterling Base currency Noon Valuation point

17 March 2008 Launch date

Structure OFIC Year end 31 March Distribution date 31 May

The fund is managed with a 0% target yield.

T Income Shares

14 January 2013 Launch date Launch price Price at 30 November 2024 211.64p £5,000 Minimum investment Investment management fee 1.25% Total expense ratio 2 24% SEDOL code GB00B8F1L223 ISIN code

T class shares are only available to existing WAY Trustees Limited (WTL) IHT plan investors.

E Income & Accumulation Shares

Launch date 31 December 2012 Launch price 100n E Inc price at 30 Nov 2024 197.39p E Acc price at 30 Nov 2024 219.34p Minimum investment £5,000 Investment management fee 0.95% 1.94% Total expense ratio Inc SEDOL code **B8DRG49** GB00B8DRG498 Inc ISIN code Acc SEDOL code B8T10T8 GB00B8T10T87 Acc ISIN code E class shares are available for direct fund investment. For information, please ring the dealing line, 01202 855856.

C Income Shares

Launch date 1 November 2022 Launch price Price at 30 November 2024 120,61p Minimum investment £5,000 Investment management fee 0.65% 1.64% Total expense ratio SEDOL code BONKEG9 ISIN code GROOR ONKERS C class shares are available for WTL investors paying trust fees directly to WTL.

Portfolio breakdown *

UK fixed income entyFour Strategic Income

Global fixed income

Fidelity Global Inflation-linked
Bond (£-hedged)
Fidelity Global Inflation-linked
Bond (£-hedged)
Pimco Global Low Duration Real Return (£-hedged)

Man UK Absolute Value
CT Real Estate Equity Market Neutral

UK equity Fidelity Index UK Man Undervalued Assets Fidelity Special Situations Artemis UK Special Situations

US equity Fidelity Index US iShares S&P 500 Equal Weight

Europe ex-UK equity

BlackRock European Dynamic

Japanese equity

Nippon Active Value Fidelity Index Japan

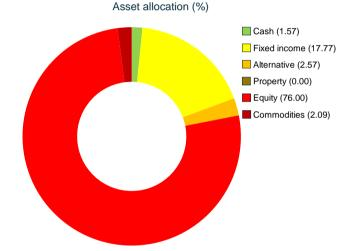
Pacific ex-Japan equity

Emerging market equity Baillie Gifford Emerging Markets Growth Redwheel Next Generation Emerging Markets Equity Mobius Investment Trust Stewart Investors Indian Subcontinent

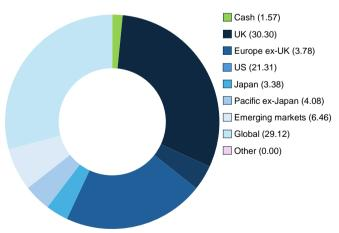
Global equity

Fidelity Index World First Sentier Global First Sentier Global Listed Infrastructure Polar Capital Global Insurance Polar Capital Global Technology iShares Core MSCI World

Commodity iShares Physical Gold







^{*}excluding cash and holdings of less than 0.25% of NAV

Please see overleaf for performance and other important information

Investment objective & policy

The objective of the Fund is to seek a high level of capital growth over a period of at least 5 years.

The Fund will seek to achieve its objective from an actively managed portfolio of collective investment schemes, investment trusts, other transferable securities, cash or near cash, deposits and money market instruments. The Fund will typically invest between 40% and 85% of its portfolio in equity securities.

There will be no restrictions on the underlying content of the investments held, in terms of investment type, geographical or economic sector.

The use of derivatives and/or hedging transactions will be permitted in connection with the efficient portfolio management of the Fund (typically hedging, which attempts to mitigate against falls in the value of the Fund's assets and the effects of changes in currency exchange rates against the Fund's base currency, which is pounds sterling). Borrowing of up to 10% of the Fund's net asset value will be permitted.

On giving 60 days notice to Shareholders, the Fund may, in addition to its other investment powers, use derivatives and forward transactions for investment purposes. It is not intended that the use of derivatives in this way will change the risk profile of the Fund.

Subject to the above, the Fund may invest in any asset class and adopt any investment technique or strategy permitted under the rules in COLL as such rules are applied to Non-UCITS retail schemes.

The Fund's benchmark is IA Mixed investment 40-85% shares. This represents a comparator benchmark because the Fund's performance can be compared to funds which also sit within this industry sector.

For further information including details of all share classes please visit our website at www.bromptonam.com

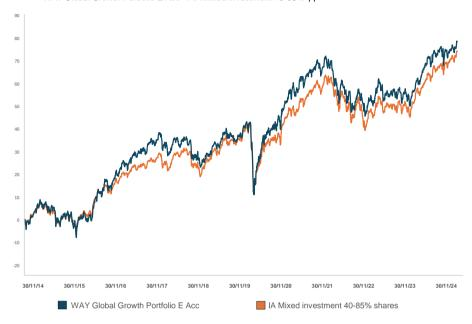
WAY Global Growth Portfolio (continued)

An OEIC managed by Brompton Asset Management

Performance†

Percentage growth, 30 November 2014 to 30 November 2024

WAY Global Growth Portfolio E Acc* v IA Mixed investment 40-85% ††



Source: LSEG Lipper, NAV-NAV, sterling, net income reinvested Past performance is not an indicator of future performance

Discrete period performance (%)	Year to 30 Nov 2024	Year to 30 Nov 2023	Year to 30 Nov 2022	Year to 30 Nov 2021	Year to 30 Nov 2020	Year to 30 Nov 2019	Year to 30 Nov 2018
WAY Global Growth Portfolio E Acc	13.91	2.25	-8.66	12.55	7.71	7.20	-4.01
IA Mixed investment 40-85%	14.88	2.28	-7.36	12.13	4.29	9.72	-0.96
Quartile ranking	3	3	3	2	1	4	4

Cumulative performance (%) to 30 November 2024	1 month	3 months	1 year	3 years	5 years	10 years	Since launch
WAY Global Growth Portfolio E Acc	1.96	2.45	13.91	6.38	28.96	78.79	147.08
IA Mixed investment 40-85%	2.42	2.88	14.88	8.85	27.30	74.08	157.34
Quartile ranking	3	3	3	3	2	2	3

*Source: LSEG Lipper, NAV-NAV, sterling. The E Accumulation share class launched on 31 December 2012. Performance history prior to that date is that of the B Acc share class. The backdated performance is based upon the actual returns of the B Acc share class with no alteration for differing fee levels between these share classes. † Brompton took over management of the fund on 1 May 2017. †† Prior to October 2018, the Fund was included in the IA Flexible Investment sector. At times, this may have enabled the Fund to hold more or less equities than peers in the IA Mixed Investment 40-85% Shares sector, which may have led to better comparative performance. Our review of the comparative data does not show that there is a material difference in the performance of the respective sectors.

Past performance is not an indicator of future performance.

Important Information

For full details of the fund and its risks please refer to the prospectus or Key Investor Information and Supplementary Information Document, which can be found on the Brompton Asset Management website, www.bromptonam.com. The value of assets and income generated from them may fall as well as rise. Investors are unlikely to receive income and, on disposal, may not receive all their capital back. Past performance is not an indicator of future performance.

Brompton is not authorised to give investment advice. Please obtain professional advice before making an investment decision. Issued by Brompton Asset Management Ltd, which is a limited company registered in England and Wales under registered number 06866020 and is authorised and regulated by the Financial Conduct Authority, firm reference number 942254. Registered office: 1 Knightsbridge Green, London, SW1X 7QA. WAY Fund Managers Limited is the authorised corporate director (ACD) of the Fund and is authorised and regulated by the Financial Conduct Authority. Registered office: Cedar House, 3 Cedar Park, Cobham Road, Wimborne, Dorset, BH21 7SB.