

## Investment objective

The objective of the Fund is to seek capital arowth

## **Key facts**

Fund size £18.2 million IA sector **Mixed Investment** 20-60% Shares Base currency Sterling Valuation point Noon Launch date 23 June 2008

The fund is managed with a 0% target yield.

#### **T Income Shares**

Launch date 14 January 2013 Launch price 100p Price at 31/5/24 158.81p Minimum investment £1,000 Minimum regular savings N/A 1 25% Investment management fee Initial charge 2% Total expense ratio 2.08% Year end 31 March Distribution date 31 May Structure **OEIC** SEDOL code B8YPMQ64 ISIN code GB00B8YPMQ64

T class shares are for use within the WAY IHT

### E Income & Accumulation Shares

Launch date 31 December 2012 Launch price 100p E Inc price at 31/5/24 164.36p E Acc price at 31/5/24 165.73p Minimum investment £1.000 Minimum regular savings £100pm 0.95% Investment management fee Initial charge 2% 1.78% Total expense ratio Year end 31 March Distribution date 31 May OEIC Structure Inc SEDOL code B8JGQM8 GB00B8JGQM80 Inc ISIN code Acc SEDOL code B87X8G9 Acc ISIN code GB00B87X8G93

E class shares are available for direct fund investment. For information, please ring the dealing line, 01202 855856.

# **WAY MA Cautious Portfolio**

An OEIC managed by **Brompton Asset Management** 

Sean Standen Fund manager



Gill Lakin CIO

# Fund manager's commentary

The Federal Reserve and Bank of England left their official interest rates unchanged with US inflation higher than expected but the European Central Bank cut its rate by a quarter percentage point shortly in early June because eurozone inflation prospects had improved. Equities in Europe excluding the UK outperformed, rising 3.73% in sterling against 2.40% for global equities. The WAY MA Cautious Portfolio's underweight allocation to Continental Europe hurt performance and its sole significant holding, BGF Continental European, underperformed, up 2.56%. US stocks also outperformed, rising 3.22% in sterling, with technology stocks particularly strong, rising 7.20% following results from Nvidia, the artificial intelligence microchip designer. Within the portfolio, Polar Capital Global Technology rose 4.98%. Stocks in the UK, where voters head to the polls shortly, gained 2.43%, with small stocks strongest, up 6.23%, aided by takeover activity showing value in the sector. Within the portfolio, Artemis Special Situations and Man GLG Undervalued Assets rose 3.88% and 3.45% respectively. Chelverton UK Equity Growth, which has a small-company focus, was increased. Japanese stocks lagged, down 0.38% in sterling partly because of yen weakness. The portfolio's Japanese allocation was reduced through the partial sale of Man GLG Japan Core Alpha. Global bonds fell 0.36% in sterling but UK government bonds and sterling corporate bonds rose 0.78% and 0.91% respectively. Within the portfolio, the sterling-hedged Redwheel Asia Convertibles holding and TwentyFour Strategic Income did best, up 1.55% and 1.41% respectively. The WAY MA Cautious Portfolio rose 1.05%† in May while the sector rose 0.85%. Financial data source: Refinitiv 31 May 2024. † E Inc share

## Portfolio breakdown\*

#### UK fixed income

TwentyFour Strategic Income Jupiter Dynamic Bond Schroder Strategic Credit

## Global fixed income

Vanguard Global Aggregate Bond (£-hedged) SPDR Bloomberg Global Aggregate Bond

Redwheel Asia Convertibles (£-hedged) iShares \$ Treasury Bond 7-10 Years

# Alternative

Man GLG UK Absolute Value CT Real Estate Equity Market Neutral BlackRock European Absolute Alpha

## UK equity

Artemis UK Special Situations Man GLG Undervalued Assets Chelverton UK Equity Growth Lindsell Train UK Equity

## Europe ex-UK equity

**BGF** Continental European

# US equity

Fidelity Index US iShares Core S&P 500

# Japanese equity

Comgest Growth Japan Fidelity Index Japan

# Pacific ex-Japan equity

Man GLG Asia (ex Japan) Equity Baillie Gifford PAcific

### Emerging market equity

Baillie Gifford Emerging Markets Growth Redwheel Next Generation Emerging Markets Equity

Stewart Investors Indian Subcontinent

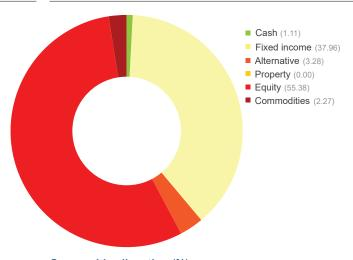
### Global equity

Polar Capital Global Technology Dimensional Global Targeted Value Fidelity Index World Polar Capital Global Insurance

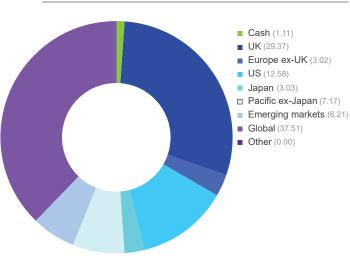
## Commodities

iShares Physical Gold

## Asset allocation (%)



# Geographic allocation (%)



<sup>\*</sup> excluding cash and holdings of less than 0.25%



# Investment objective & policy

The objective of the Fund is to seek capital growth.

The Fund will seek to achieve its objective from an actively managed portfolio of collective investment schemes, investment trusts, other transferable securities including listed securities, cash or near cash, deposits and money market instruments. The Fund will typically invest between 20% and 60% of its portfolio in equity securities.

There will be no restrictions on the underlying content of the investments held, in terms of investment type, geographical or economic coctor.

The use of derivatives and/or hedging transactions will be permitted in connection with the efficient portfolio management of the Fund (typically hedging, including investing in hedged share classes, which attempts to mitigate against falls in the value of the Fund's assets and the effects of changes in currency exchange rates against the Fund's base currency, which is pounds sterling). Borrowing of up to 10% of the Fund's net asset value will be permitted.

On giving 60 days notice to Shareholders, the Fund may, in addition to its other investment powers, use derivatives and forward transactions for investment purposes. It is not intended that the use of derivatives in this way will change the risk profile of the Fund.

Subject to the above, the Fund may invest in any asset class and adopt any investment technique or strategy permitted under the rules in COLL as such rules are applied to Non-UCITS retail schemes.

The Fund's benchmark is IA Mixed Investment 20-60% Shares. This represents a comparator benchmark because the Fund's performance can be compared to funds which also sit within this industry sector.

For further information including details of all share classes please visit our website at www.bromptonam.com

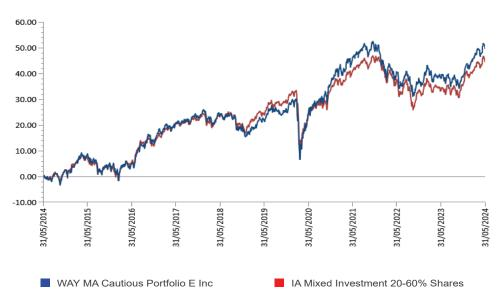
# WAY MA Cautious Portfolio (continued)

An OEIC managed by Brompton Asset Management

### Performance+

Percentage growth for 10 years to 31 May 2024

WAY MA Cautious Portfolio E Inc\* v IA Mixed Investment 20-60% Shares



Discrete period performance (%)	Year to 31 May 2024	Year to 31 May 2023	Year to 31 May 2022	Year to 31 May 2021	Year to 31 May 2020
WAY MA Cautious Portfolio E Inc	7.79	-1.37	-3.08	16.92	1.97
IA Mixed Investment 20-60% Shares	8.43	-3.12	-2.14	13.47	0.01
Quartile ranking	3	1	3	1	2

Cumulative performance (%) to 31 May 2024	1 month	3 months	6 months	12 months	10 years
WAY MA Cautious Portfolio E Inc	1.05	2.46	7.67	7.79	49.59
IA Mixed Investment 20-60% Shares	0.85	2.55	6.61	8.43	44.78
Quartile ranking	2	2	1	3	2

\*Source: Lipper, NAV-NAV, sterling. The E Income share class launched on 31 December 2012. Performance history prior to that date is that of the B Inc share class. The backdated performance is based upon the actual returns of the B Inc share class with no alteration for differing fee levels between these share classes.

Past performance is not an indicator of future performance.

# Important information

For full details of the fund and its risks please refer to the prospectus or Key Investor Information and Supplementary Information Document, which can be found on the WAY Fund Manager's website, www.wayfunds.com. The value of assets and income generated from them may fall as well as rise. Investors are unlikely to receive income and, on disposal, may not receive all their capital back. Past performance is not an indicator of future performance.

Brompton is not authorised to give investment advice. Please obtain professional advice before making an investment decision. Issued by Brompton Asset Management Ltd, which is a limited company registered in England and Wales under registered number 06866020 and is authorised and regulated by the Financial Conduct Authority. Registered office: 1 Knightsbridge Green, London, SW1X 7QA. WAY Fund Managers Limited is the authorised corporate director (ACD) of the Fund and is authorised and regulated by the Financial Conduct Authority. Registered office: Cedar House, 3 Cedar Park, Cobham Road, Wimborne, Dorset, BH21 7SB.

<sup>†</sup> Brompton took over management of the fund on 1 May 2017.