

Investment objective

The objective of the Fund is to seek capital arowth

Key facts

Fund size £23.1 million IA sector **Mixed Investment** 20-60% Shares Base currency Sterling Valuation point Noon Launch date 23 June 2008

The fund is managed with a 0% target yield.

T Income Shares

Launch date 14 January 2013 Launch price 100p Price at 30/11/21 159.62p Minimum investment £1,000 Minimum regular savings N/A 1 25% Investment management fee Initial charge 2% Total expense ratio 2.19% Year end 31 March Distribution date 31 May Structure **OEIC** SEDOL code B8YPMQ64 ISIN code GB00B8YPMQ64

T class shares are for use within the WAY IHT

E Income & Accumulation Shares

Launch date 31 December 2012 Launch price 100p E Inc price at 30/11/21 163.95p E Acc price at 30/11/21 165.32p Minimum investment £1.000 £100pm Minimum regular savings 0.95% Investment management fee 2% Initial charge 1.89% Total expense ratio 31 March Year end Distribution date 31 May Structure **OEIC** Inc SEDOL code B8JGQM8 GB00B8JGQM80 Inc ISIN code Acc SEDOL code B87X8G9 Acc ISIN code GB00B87X8G93

E class shares are available for direct fund investment. For information, please ring the dealing line, 01202 855856.

WAY MA Cautious Portfolio

An OEIC managed by **Brompton Asset Management**



Sean Standen Fund manager



Gill Lakin CIO

Fund manager's commentary

Global equities fell 2.38% in local currencies but the pound's weakness resulted in a 1.15% rise in sterling. The new Covid-19 Omicron variant spurred demand for safe-haven investments. The yen and dollar rose 4.05% and 3.61% respectively against sterling. US, UK and eurozone inflation rose to 6.8%, 5.1% and 4.9% respectively. Global bonds fell 0.29% in local currencies but gained 3.31% in sterling. UK government bonds and sterling investment-grade bonds returned 2.80% and 1.04% respectively but high-yield bonds fell 0.30%. US stocks outperformed, rising 2.89% in sterling, fuelled by the technology sector's 6.68% gain. Within the WAY MA Cautious Portfolio, Polar Capital Global Technology gained 5.96% thanks to its US holdings but Vulcan Value Equity fell 1.56%. UK stocks fell 1.94% and small companies lagged, down 3.64%. Apart from Lindsell Train UK Equity, which rose 0.71%, the significant UK equity holdings underperformed, with Man GLG Undervalued Assets weakest, down 4.70%. Oil prices fell 16.65% in sterling after America cut its strategic reserves. In Japan, where equities gained 0.29% in sterling, Comgest Growth Japan rose 1.74% but Man GLG Japan CoreAlpha lagged, down 2.47%. Equities in emerging markets and Asia excluding Japan fell 0.60% and 0.39% respectively in sterling. Both significant holdings within the portfolio lagged, with Goldman Sachs Emerging Markets Equity and Baillie Gifford Pacific down 1.33% and 0.88% respectively. The iShares Physical Gold exchange-traded commodity rose 5.66%, fuelled by a strong gold price. The WAY MA Cautious Portfolio fell 0.09%† in November while the sector rose 0.03%

Financial data source: Refinitiv 30 November 2021. † E Inc share

Portfolio breakdown*

UK fixed income

TwentyFour Srategic Income Janus Hendersson Strategic Bond Schroder Strategic Credit

Global fixed income

Royal London Short Duration Global Index Linked (£-hedged)

Fidelity Global Inflation-Linked Bond (£-hedged) Legg Mason Western Asset Macro Opportunities Bond (£-hedged)

Alternative

BMO Real Estate Equity Market Neutral Man GLG UK Absolute Value/Trojan BlackRock European Absolute Alpha

UK equity

Liontrust Special Situations Man GLG Undervalued Assets Chelverton UK Equity Growth Liontrust UK Smaller Companies Liontrust UK Micro Cap Lindsell Train UK Equity

Europe ex-UK equity

BlackRock European Dynamic

Janus Henderson European Smaller Companies Threadneedle European Smaller Companies

US equity

iShares Core S&P 500 Vulcan Value Equity Fidelity Index US

Japanese equity

Man GLG Japan CoreAlpha Comgest Growth Japan T Rowe Price Japanese Equity

Pacific ex-Japan equity Baillie Gifford Pacific

Emerging market equity

Goldman Sachs Emerging Markets Equity

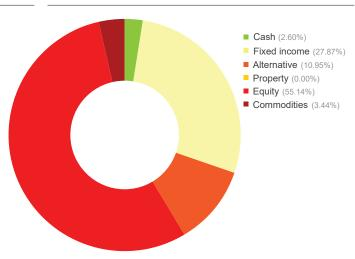
Global equity

Fidelity Index World Polar Capital Global Technology

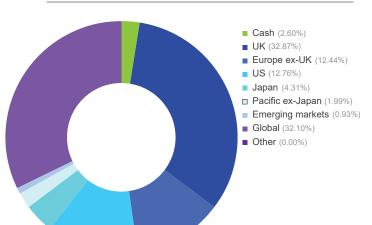
Commodities

iShares Physical Gold

Asset allocation



Geographic allocation



^{*} excluding cash and holdings of less than 0.25%



Investment objective & policy

The objective of the Fund is to seek capital growth.

The Fund will seek to achieve its objective from an actively managed portfolio of collective investment schemes, investment trusts, other transferable securities including listed securities, cash or near cash, deposits and money market instruments. The Fund will typically invest between 20% and 60% of its portfolio in equity securities.

There will be no restrictions on the underlying content of the investments held, in terms of investment type, geographical or economic sector

The use of derivatives and/or hedging transactions will be permitted in connection with the efficient portfolio management of the Fund (typically hedging, including investing in hedged share classes, which attempts to mitigate against falls in the value of the Fund's assets and the effects of changes in currency exchange rates against the Fund's base currency, which is pounds sterling). Borrowing of up to 10% of the Fund's net asset value will be permitted.

On giving 60 days notice to Shareholders, the Fund may, in addition to its other investment powers, use derivatives and forward transactions for investment purposes. It is not intended that the use of derivatives in this way will change the risk profile of the Fund.

Subject to the above, the Fund may invest in any asset class and adopt any investment technique or strategy permitted under the rules in COLL as such rules are applied to Non-UCITS retail schemes.

The Fund's benchmark is IA Mixed Investment 20-60% Shares. This represents a comparator benchmark because the Fund's performance can be compared to funds which also sit within this industry sector.

For further information including details of all share classes please visit our website at www.bromptonam.com

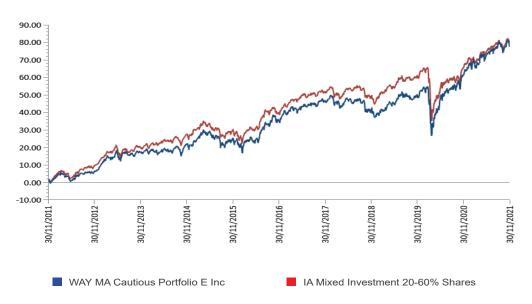
WAY MA Cautious Portfolio (continued)

An OEIC managed by Brompton Asset Management

Performance+

Percentage growth for 10 years to 30 November 2021

WAY MA Cautious Portfolio E Inc* v IA Mixed Investment 20-60% Shares



Discrete period performance (%)	Year to 30 Nov 2021	Year to 30 Nov 2020	Year to 30 Nov 2019	Year to 30 Nov 2018	Year to 30 Nov 2017
WAY MA Cautious Portfolio E Inc	9.85	7.47	6.01	-3.26	8.17
IA Mixed Investment 20-60% Shares	8.19	2.81	8.03	-1.63	8.38
Quartile ranking	1	1	4	4	3

Cumulative performance (%) to 30 November 2021	1 month	3 months	6 months	12 months	10 years
WAY MA Cautious Portfolio E Inc	-0.09	-0.73	2.78	9.85	77.40
IA Mixed Investment 20-60% Shares	0.03	-0.64	2.56	8.19	79.22
Quartile ranking	3	3	2	1	3

*Source: Lipper, NAV-NAV, sterling. The E Income share class launched on 31 December 2012. Performance history prior to that date is that of the B Inc share class. The backdated performance is based upon the actual returns of the B Inc share class with no alteration for differing fee levels between these share classes.

Past performance is not an indicator of future performance.

Important information

For full details of the fund and its risks please refer to the prospectus or Key Investor Information and Supplementary Information Document, which can be found on the WAY Fund Manager's website, www.wayfunds.com. The value of assets and income generated from them may fall as well as rise. Investors are unlikely to receive income and, on disposal, may not receive all their capital back. Past performance is not an indicator of future performance.

Brompton is not authorised to give investment advice. Please obtain professional advice before making an investment decision. Issued by Brompton Asset Management Ltd, which is a limited company registered in England and Wales under registered number 06866020 and is authorised and regulated by the Financial Conduct Authority. Registered office: 1 Knightsbridge Green, London, SW1 7QA. WAY Investment Services Limited is the Distributor of the Fund and is an appointed representative of Investment & Tax Advisory services who is authorised and regulated by the Financial Conduct Authority. Registered office: Cedar House, 3 Cedar Park, Cobham Road, Wimborne, Dorset, BH21 7SB.

[†] Brompton took over management of the fund on 1 May 2017.