

# BROMPTON ASSET MANAGEMENT

30 April 2025





### Investment objective

The objective of the Fund is to seek capital growth.

### Key facts

Fund size £16.5 million Mixed Investment IA sector and benchmark 20-60% Shares

Sterling Base currency Noon Valuation point

23 June 2008 Launch date

Structure OFIC 31 March Year end Distribution date 31 May

The fund is managed with a 0% target yield.

### T Income Shares

14 January 2013 Launch date Launch price Price at 30 April 2025 161.03p £1,000 Minimum investment 1.25% Investment management fee Total expense ratio 2 00% SEDOL code B8YPMQ64 GB00B8YPMQ64 ISIN code

T class shares are only available to existing WAY Trustees Limited (WTL) IHT plan investors.

### E Income & Accumulation Shares

Launch date 31 December 2012 Launch price 100p E Inc price at 30 Apr 2025 167.12p E Acc price at 30 Apr 2025 168.51p Minimum investment £1.000 Investment management fee 0.95% 1.70% Total expense ratio Inc SEDOL code B8JGQM8 GB00B8JGQM80 Inc ISIN code Acc SEDOL code B87X8G9 GB00B87X8G93 Acc ISIN code E class shares are available for direct fund investment. For information, please ring the

### C Income Shares

dealing line, 01202 855856.

1 November 2022 Launch date Launch price Price at 30 April 2025 115.32p Minimum investment £1,000 Investment management fee 0.65% 1.40% Total expense ratio SEDOL code BONKFK3 ISIN code GROORONKEK38 C class shares are available for WTL investors

paying trust fees directly to WTL.

### WAY MA Cautious Portfolio

An OEIC managed by Brompton Asset Management

### Fund manager's commentary

Global equities fell 2.42% in sterling as the dollar declined 3.37% against the pound. Donald Trump backtracked, pausing implementation of tariffs above the 10% baseline for most countries but confirmed more punitive tariffs on Chinese imports. The US economy contracted at a 0.3% annual rate in the first quarter, according to the advance estimate. The US president's mercurial policy-making will deter longterm corporate investment and hurt growth. US stocks fell 4.02% in sterling while equities in Asia excluding Japan and emerging markets fell 2.63% and 2.07% respectively. Within the WAY MA Cautious Portfolio, Man Asia (ex-Japan) Equity fell 2.70% but Redwheel Next Generation Emerging Markets Equity and Stewart Investors Indian Subcontinent outperformed, up 0.34% and down 0.57% respectively. Equities in Europe excluding the UK and in the UK outperformed, up 1.55% and down 0.22% respectively. Among the portfolio's Europe ex-UK holdings. BGF Continental European and Lightman European rose 1.46% and 0.69% respectively. Among UK holdings. Artemis UK Special Situations rose 2.81% but the iShares FTSE 100 exchange-traded fund (ETF) fell 0.69%. Global bonds fell 0.53% in sterling, dragged down by dollar-weakness. Within the portfolio, Jupiter Dynamic Bond and the sterling-hedged Vanguard Global Aggregate Bond holding did best, rising 1.13% and 0.93% respectively, but the Vanguard \$ Treasury Bond ETF fell 2.76%. The iShares Physical Gold exchange-traded commodity rose 2.42% as central banks diversified their reserves away from the dollar and US government bonds towards gold. The WAY MA Cautious Portfolio fell 1.09 % in April while the sector fell 0.46%.

Financial data source: Refinitiv 30 April 2025 † E Inc shares

### Portfolio breakdown \*

### **UK fixed income** TwentyFour Strategic Income Jupiter Dynamic Bond

Global fixed income Fidelity Global Inflation-linked Bond (£-hedged) Vanguard Global Aggregate Bond (£-hedged) Pimco Global Low Duration Real Return (£-hedged) iShares \$ Treasury Bond 1-3 Years Vanguard \$ Treasury Bond

Alternative Man UK Absolute Value CT Real Estate Equity Market Neutral

UK equity iShares FTSE 100 Artemis UK Special Situations Xtrackers FTSE 100 Fidelity Index UK

US equity iShares Core S&P 500 iShares S&P 500 Equal Weight Fidelity Index US

### Europe ex-UK equity

Lightman European BGF Continental European

## Japanese equity Comgest Growth Japan

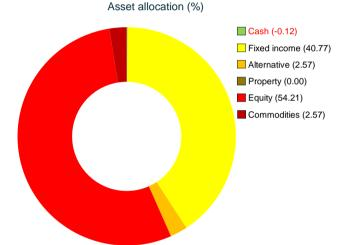
# Pacific ex-Japan equity Man Asia (ex Japan) Equity

Emerging market equity Goldman Sachs Emerging Markets Equity Redwheel Next Generation Emerging Markets Equity Stewart Investors Indian Subcontinent

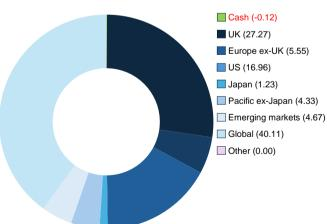
Global equity
Dimensional Global Targeted Value Dimensional Global Targeted \ Polar Capital Global Insurance First Sentier Global Listed Infrastructure Xtrackers MSCI World

### Commodity

iShares Physical Gold







<sup>\*</sup>excluding cash and holdings of less than 0.25% of NAV

Please see overleaf for performance and other important information



### Investment objective & policy

The objective of the Fund is to seek capital growth.

The Fund will seek to achieve its objective from an actively managed portfolio of collective investment schemes, investment trusts, other transferable securities including listed securities, cash or near cash, deposits and money market instruments. The Fund will typically invest between 20% and 60% of its portfolio in equity securities.

There will be no restrictions on the underlying content of the investments held, in terms of investment type, geographical or economic sector.

The use of derivatives and/or hedging transactions will be permitted in connection with the efficient portfolio management of the Fund (typically hedging, including investing in hedged share classes, which attempts to mitigate against falls in the value of the Fund's assets and the effects of changes in currency exchange rates against the Fund's base currency, which is pounds sterling). Borrowing of up to 10% of the Fund's net asset value will be permitted.

On giving 60 days notice to Shareholders, the Fund may, in addition to its other investment powers, use derivatives and forward transactions for investment purposes. It is not intended that the use of derivatives in this way will change the risk profile of the Fund.

Subject to the above, the Fund may invest in any asset class and adopt any investment technique or strategy permitted under the rules in COLL as such rules are applied to Non-UCITS retail schemes.

The Fund's benchmark is IA Mixed Investment 20-60% Shares. This represents a comparator benchmark because the Fund's performance can be compared to funds which also sit within this industry sector.

For further information including details of all share classes please visit our website at www.bromptonam.com

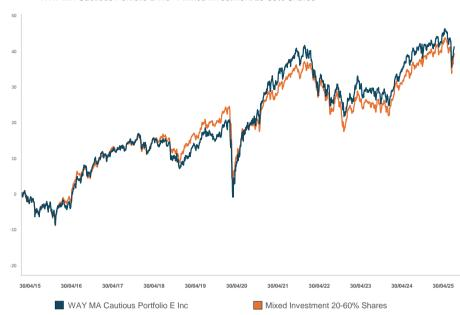
### WAY MA Cautious Portfolio (continued)

An OEIC managed by Brompton Asset Management

### Performance†

Percentage growth, 30 April 2015 to 30 April 2025

WAY MA Cautious Portfolio E Inc\* v Mixed Investment 20-60% Shares



Source: LSEG Lipper, NAV-NAV, sterling, net income reinvested Past performance is not an indicator of future performance

Discrete period performance (%)	Year to 30 Apr 2025	Year to 30 Apr 2024	Year to 30 Apr 2023	Year to 30 Apr 2022	Year to 30 Apr 2021	Year to 30 Apr 2020	Year to 30 Apr 2019
WAY MA Cautious Portfolio E Inc	2.74	6.83	-1.63	-3.26	21.83	-2.59	0.22
IA Mixed Investment 20-60% Shares	4.01	6.42	-2.70	-1.27	16.23	-3.64	2.51
Quartile ranking	3	2	2	4	1	2	4

Cumulative performance (%) to 30 April 2025	1 month	3 months	1 year	3 years	5 years	10 years	Since launch
WAY MA Cautious Portfolio E Inc	-1.09	-2.81	2.74	7.97	27.25	41.33	99.74
IA Mixed Investment 20-60% Shares	-0.46	-2.61	4.01	7.70	23.59	39.38	108.65
Quartile ranking	4	3	3	2	2	2	3

<sup>\*</sup>Source: LSEG Lipper, NAV-NAV, sterling. The E Income share class launched on 31 December 2012. Performance history prior to that date is that of the B Inc share class. The backdated performance is based upon the actual returns of the B Inc share class with no alteration for differing fee levels between these share classes. † Brompton took over management of the fund on 1 May 2017.

Past performance is not an indicator of future performance.

### Important Information

For full details of the fund and its risks please refer to the prospectus or Key Investor Information and Supplementary Information Document, which can be found on the Brompton Asset Management website, www.bromptonam.com. The value of assets and income generated from them may fall as well as rise. Investors are unlikely to receive income and, on disposal, may not receive all their capital back. Past performance is not an indicator of future performance.

Brompton is not authorised to give investment advice. Please obtain professional advice before making an investment decision. Issued by Brompton Asset Management Ltd, which is a limited company registered in England and Wales under registered number 06866020 and is authorised and regulated by the Financial Conduct Authority, firm reference number 942254. Registered office: 1 Knightsbridge Green, London, SW1X 7QA. WAY Fund Managers Limited is the authorised corporate director (ACD) of the Fund and is authorised and regulated by the Financial Conduct Authority. Registered office: Cedar House, 3 Cedar Park, Cobham Road, Wimborne, Dorset, BH21 7SB.