31 March 2017



Fund manager



Sean Standen

Investment objective

The objective of the fund is to provide long-term capital growth through management of an internationally diversified portfolio of collective investment schemes. This will give exposure to cash, fixed-interest securities and equity and equity-linked investments selected from various markets worldwide encompassing a variety of economic sectors.

BROMPTON Asset Management

Key facts

Fund size	£44.1 million
IA sector	Mixed Investment
	20-60% Shares
Base currency	Sterling
Valuation point	Noon
Launch date	9 December 1991

The fund is managed with a 0% target yield.

T Income Shares	
Launch date	15 January 2013
Launch price	100p
Price at 31/03/17	134.69p
Minimum investment	£10,000
Minimum regular savings	N/A
Investment management fee	1.3%
Initial charge	2%
Total expense ratio	1.97%
Year end	31 March
Distribution date	31 May
Structure	Unit trust
SEDOL code	B8BBGK9
ISIN code	GB00B8BBGK95

T class shares are for use within the WAY IHT plans.

E Accumulation Shares

Launch date	15 January
Launch price	100p
Price at 31/03/17	136.29p
Minimum investment	£10,000
Minimum regular savings	£100
Investment management fee	1%
Initial charge	2%
Total expense ratio	1.67%
Year end	31 March
Distribution date	31 May
Structure	Unit trust
Acc SEDOL code	B96WY44
Acc ISIN code	GB00B96W

E class shares are available for direct fund investment. For information, please ring the dealing line, 01202 855856.

WAY Global Blue Managed Portfolio

A unit trust managed by Brompton Asset Management

Fund manager's commentary

The Federal Reserve raised interest rates for the third time since December 2015 in response to positive jobs and inflation data. Policymakers view monetary policy as accommodative and further gradual increases are considered consistent with moderate economic growth and rising employment. President Trump failed to repeal Obamacare, casting doubt on his ability to deliver his promised fiscal stimulus. US equities fell 0.37% in sterling, underperforming the 0.80% sterling gain for global equities. The WAY Global Blue fund's two US equity holdings fell, with the iShares S&P 500 Financials Sector exchange-traded fund (ETF) doing worse, down 3.27%. Equities in Europe excluding the UK rose 4.64% in sterling as economic data strengthened and pro-Europe-an Union candidates polled strongly in the Dutch election. The portfolio's Europe ex-UK funds gained, with Schroder European doing best, up 4.86%. Equities in Asia excluding Japan and emerging markets rose 2.78% and 2.05% respectively in sterling and Goldman Sachs Emerging Markets Equity outperformed, rising 4.42%. Increased US oil production sent oil prices down 7.70%. Following commodity price weakness, RobecoSAM Smart Materials, which focusses on alternative and renewable energy, was added to the portfolio. UK equities were relatively strong, returning 1.18%, but Liontrust Special Situations and Schroder Recovery, lagged, rising 0.18% and 0.47% respectively. Aberforth UK Smaller Companies, however, rose 3.03%. Global bonds fell but Man GLG Global Emerging Markets Debt and Templeton Global Bond generated positive returns, rising 0.17% and 1.67% respectively. The WAY Global Blue Portfolio gained 0.61%† in March while the sector gained 0.78%. Financial data source: Thomson Reuters 31 March 2017. † E Acc shares

Portfolio breakdown*

UK fixed income M&G UK Inflation Linked Corporate Bond Schroder Strategic Credit

Global fixed income

Vanguard Global Short-Term Bond (£-hedged) Templeton Global Bond Legal & General Global Inflation Linked Bond (£-hedged) Man GLG Global Emerging Markets Debt

Alternative

F&C Real Estate Equity Long/Short Trojan

UK equity

Liontrust Special Situations iShares FTSE 100 Schroder Recovery Aberforth UK Small Companies

Europe ex-UK equity

Schroder European iShares Edge MSCI Europe Value Factor

US equity iShares Core S&P 500

2013

Y448

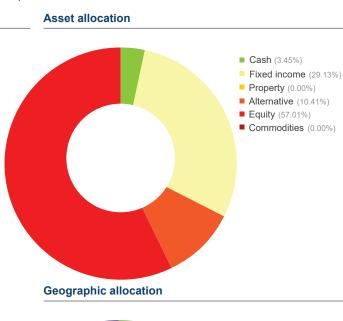
iShares S&P 500 Financials Sector

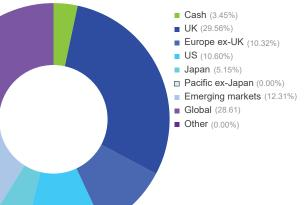
Japanese equity Lindsell Train Japanese Equity GLG Japan CoreAlpha (\$-hedged)

Emerging market equity Goldman Sachs Emerging Markets Equity Stewart Investors Indian Subcontinent

Global equity iShares Oil & Gas Exploration & Production RobeccoSAM Smart Materials

* excluding cash





Please see overleaf for performance and other important information

BROMPTON ASSET MANAGEMENT



The objective of the fund is to provide long-term capital growth through management of an internationally diversified portfolio of collective investment schemes. This will give exposure to cash, fixed interest securities, equity and equity-linked investments selected from various markets worldwide encompassing a variety of economic sectors. The assets of the fund will be managed in such a way that the units in the fund will be qualifying investments for Individual Savings Accounts. The use of derivatives is not permitted but borrowing will be permitted on a temporary basis under the terms of the regulations. Although the fund will normally remain fully invested, the property of the fund may consist of up to 10% cash or near cash where this may be reasonably regarded as necessary in order to enable the pursuit of the fund's objective, the redemption of units and the efficient management of the fund in accordance with its objectives or other purposes which may be reasonably regarded as ancillary to the objectives of the fund.

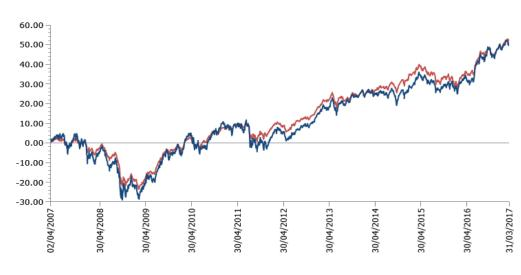
WAY Global Blue Managed Portfolio (continued)

A unit trust managed by Brompton Asset Management

Performance+

Percentage growth for 10 years to 31 March 2017

WAY Global Blue Managed Portfolio E Acc* v IA Mixed Investment 20-60% Shares



WAY Global Blue Managed Portfolio E Acc 🛛 📕 IA Mixed Investr

IA Mixed Investment 20-60% Shares

Discrete period performance (%)	Year to 31 Mar 2017	Year to 31 Mar 2016	Year to 31 Mar 2015	Year to 31 Mar 2014	Year to 31 Mar 2013
WAY Global Blue Managed Portfolio E Acc	14.02	-0.23	5.61	6.96	10.44
IA Mixed Investment 20-60% Shares	13.23	-2.02	8.86	3.91	10.80
Quartile ranking	2	1	4	1	3
Cumulative performance (%) to 31 March 2017	1 month	3 months	6 months	12 months	10 years
WAY Global Blue Managed Portfolio E Acc	0.61	2.34	4.58	14.02	51.35
IA Mixed Investment 20-60% Shares	0.78	2.96	4.40	13.23	52.64
Quartile ranking	3	4	2	2	3

*Source: Lipper, NAV-NAV, sterling. The E Accumulation share class launched on 15 January 2013. Performance history prior to that date is that of the A Acc share class. The backdated performance is based upon the actual returns of the A Acc share class with no alteration for differing fee levels between these share classes.

† Brompton took over management of the fund on 20 December 2013.

Past performance is not an indicator of future performance.

Important information

For full details of the fund and its risks please refer to the prospectus or simplified prospectus, which can be found on the Brompton Asset Management website, www.bromptonam.com. The value of assets and income generated from them may fall as well as rise. Investors are unlikely to receive income and, on disposal, may not receive all their capital back. Past performance is not an indicator of future performance.

Brompton is not authorised to give investment advice. Please obtain professional advice before making an investment decision. Issued by Brompton Asset Management LLP, which is a limited liability partnership registered in England and Wales under registered number OC349309 and is authorised and regulated by the Financial Conduct Authority. Registered office: 1 Knightsbridge Green, London, SW1X 7QA. WAY Fund Managers Limited is the unit trust manager of the WAY Global Blue Managed Portfolio and is authorised and regulated by the Financial Conduct Authority. Registered office: Cedar House, 3 Cedar Park, Cobham Road, Wimborne, Dorset BH21 7SB.

For further information including details of all share classes please visit our website at www.bromptonam.com