

#### Investment objective

The objective of the Company is to seek a high level of capital growth, achieved through investment in a portfolio of collective investment schemes, investment trusts, other transferable securities, cash or near cash, deposits and money market instruments.

#### **Key facts**

Fund size	£11.1 million
IA sector	Mixed investme
	40-85% shares
Base currency	Sterling
Valuation point	Noon
Launch date	17 March 2008

The fund is managed with a 0% target yield.

#### **T Income Shares**

14 January 2013 Launch price 100p Price at 31/03/19 156.53p Minimum investment £5,000 Minimum regular savings £100pm 1 25% Investment management fee Initial charge 2% 2.29% Total expense ratio Year end 31 March 31 May Distribution date Structure **OEIC** SEDOL code B8F1L223 ISIN code GB00B8F1L223

T class shares are for use within the WAY IHT plans.

#### E Income & Accumulation Shares

Launch date	31 December 20
Launch price	100p
E Inc price at 31/03/19	143.51p
E Acc price at 31/03/19	159.48p
Minimum investment	£5,000
Minimum regular savings	£100pm
Investment management fee	0.95%
Initial charge	2%
Total expense ratio	1.99%
Year end	31 March
Distribution date	31 May
Structure	OEIC
Inc SEDOL code	B8DRG49
Inc ISIN code	GB00B8DRG49
Acc SEDOL code	B8T10T8
Acc ISIN code	GB00B8T10T87

E class shares are available for direct fund investment. For information, please ring the dealing line, 01202 855856.

# Previously called WAY MA Growth Portfolio. The name of the fund changed on 31 March 2019

# WAY Global Growth Portfolio\*

An OEIC managed by **Brompton Asset Management** 

Sean Standen Fund manager



Gill Lakin CIO

#### Fund manager's commentary

Global equities rose 3.42% in sterling as the Federal Reserve kept interest rates on hold and moderated its approach to shrinking its balance sheet. Within the WAY Global Growth Portfolio, Fundsmith Equity and Lindsell Train Global Equity outperformed, up 5.55% and 5.14% respectively. Weaker inflation and jobs data buoyed global bonds, which rose 3.35% in sterling while UK government bonds and sterling corporate bonds gained 3.36% and 2.52% respectively. The portfolio's bond holdings lagged, due to their short-duration bias, with Man GLG Global Emerging Markets Debt Total Return the weakest, down 0.16%. The M&G UK Inflation Linked Corporate Bond holding was reduced. Britain's parliament failed to resolve the Brexit impasse and UK equities lagged marginally, rising only 3.16% despite the diminishing prospects of a no-deal Brexit. Lindsell Train UK Equity outperformed, rising 4.36%, but Schroder Recovery fell 0.93%, with its holdings in "value" stocks lagging in response to weaker economic growth and inflation expectations. Equities in Europe excluding the UK also lagged, rising only 2.68% in sterling despite increased European Central Bank monetary support, but BGF Continental European outperformed, rising 4.60%. Equities in Asia excluding Japan outperformed, rising 3.84% in sterling. Within the portfolio, Blackrock Asian Growth Leaders did even better, rising 6.30%, but Hermes Asia ex-Japan lagged, rising 1.46%. Japanese equities underperformed, returning 2.75% in sterling, but Lindsell Train Japanese Equity outperformed, up 4.94%. A holding in T Rowe Price Japanese Equity was added. The WAY Global Growth Portfolio rose 1.35%† in March while the sector gained 1.59%. Financial data source: Thomson Reuters 31 March 2019. † E Acc shares

#### Portfolio breakdown\*

#### Cash funds

Soldman Sachs ¥ Liquid Reserves

#### UK fixed income

M&G UK Inflation Linked Corporate Bond Schroder Strategic Credit

#### Global Fixed Income

Man GLG Global Emerging Markets Debt Legg Mason Western Asset Macro Opportunities (£-hedged)

Goldman Sachs Global Strategic Income Bond Vanguard Global Short-Term Bond (\$-hedged)

### Alternative

F&C Real Estate Equity Long/Short Man GLG European Mid-Cap Equity Alternative

Man GLG UK Absolute Value Artemis US Absolute Return (£-hedged)

#### UK equity

Fidelity Index UK GLG Undervalued Assets Better Capital 2012 Schroder Recovery River & Mercantile UK Micro Cap Aberforth UK Small Companies Liontrust Special Situations

#### Lindsell Train UK Equity Europe ex-UK equity

Schroder European Fidelity Germany Fidelity Index Europe ex UK Threadneedle European Smaller Companies

BGF Continental European

#### US equity

Fidelity Index US ishares Core S&P 500

#### Japanese equity

GLG Japan CoreAlpha Lindsell Train Japanese Equity T Rowe Price Japanese Equity

#### Pacific ex-Japan equity

Schroder Asian Total Return Hermes Asia ex-Japan Equity BlackRock Asian Growth Leaders

## Emerging market equity

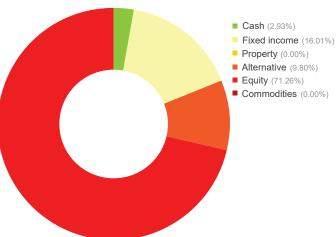
**RWC Global Emerging Markets** 

#### Global equity

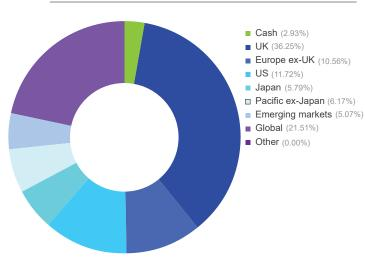
Lindsell Train Global Equity Fundsmith Equity

# excluding cash

# **Asset allocation**



### Geographic allocation



#### Please see overleaf for performance and other important information



#### Investment objective & policy

The objective of the Company is to seek a high level of capital growth, achieved through investment in a portfolio of collective investment schemes, investment trusts, other transferable securities, cash or near cash, deposits and money market instruments.

Subject to the requirements of the regulations, the portfolio will normally remain fully invested. There will, however, be no restrictions on the underlying content of the investments held, in terms of investment type, geographical or economic sector, other than those imposed by the regulations, meaning that the investment adviser has the absolute discretion to weight the portfolio towards any investment type or sector, including cash, at any time.

The Company may also invest in unregulated collective investment schemes (where investment in such funds is consistent with the investment objective and policy of the Company).

The portfolio will be actively managed. The use of derivatives and/or hedging transactions will be permitted in connection with the efficient portfolio management of the Company. Borrowing will be permitted on a temporary basis under the terms of the Regulations.

For further information including details of all share classes please visit our website at www.bromptonam.com

# # Previously called WAY MA Growth Portfolio. The name of the fund changed on 31 March 2019.

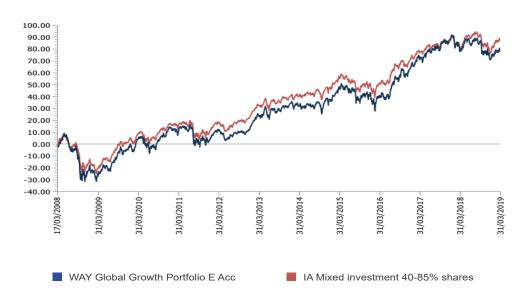
# WAY Global Growth Portfolio (continued)

An OEIC managed by Brompton Asset Management

#### Performance+

Percentage growth from 17 March 2008 to 31 March 2019

WAY Global Growth Portfolio E Acc\* v IA Mixed investment 40-85% shares††



Discrete period performance (%)	Year to 31 Mar 2019	Year to 31 Mar 2018	Year to 31 Mar 2017	Year to 31 Mar 2016	Year to 31 Mar 2015
WAY Global Growth Portfolio E Acc	0.71	3.10	23.38	-4.59	11.34
IA Mixed investment 40-85% Shares	4.31	1.64	17.56	-2.86	10.65
Quartile ranking	4	2	2	3	2

Cumulative performance (%) to 31 March 2019	1 month	3 months	6 months	12 months	Since launch
WAY Global Growth Portfolio E Acc	1.35	4.67	-3.62	0.71	79.65
IA Mixed investment 40-85% Shares	1.59	6.52	-1.93	4.31	88.55
Quartile ranking	2	4	3	4	3

<sup>\*</sup>Source: Lipper, NAV-NAV, sterling. The E Accumulation share class launched on 31 December 2012. Performance history prior to that date is that of the B Acc share class. The backdated performance is based upon the actual returns of the B Acc share class with no alteration for differing fee levels between these share classes.

Past performance is not an indicator of future performance.

#### Important information

For full details of the fund and its risks please refer to the prospectus or Key Investor Information and Supplementary Information Document, which can be found on the WAY Fund Manager's website, www.wayfunds.com. The value of assets and income generated from them may fall as well as rise. Investors are unlikely to receive income and, on disposal, may not receive all their capital back. Past performance is not an indicator of future performance.

Brompton is not authorised to give investment advice. Please obtain professional advice before making an investment decision. Issued by Brompton Asset Management LLP, which is a limited liability partnership registered in England and Wales under registered number OC349309 and is authorised and regulated by the Financial Conduct Authority. Registered office: 1 Knightsbridge Green, London, SW1X 7QA. WAY Investment Services Limited is the Sponsor and Distributor of the Fund and is an appointed representative of Investment & Tax Advisory Services who is authorised and regulated by the Financial Conduct Authority. Registered Office: 3 Cedar Park, Cobham Road, Wimborne, Dorset, BH21 7SB.

<sup>†</sup> Brompton took over management of the fund on 1 May 2017.

<sup>††</sup> Prior to October 2018, the Fund was included in the IA Flexible Investment sector. At times, this may have enabled the Fund to hold more or less equities than peers in the IA Mixed Investment 40-85% Shares sector, which may have led to better comparative performance. Our review of the comparative data does not show that there is a material difference in the performance of the respective sectors.