

## Investment objective

The objective of the Fund is to seek capital growth, achieved through investment in a portfolio of collective investment schemes, investment trusts, other transferable securities including listed securities, cash or near cash, deposits and money market instruments.

## **Key facts**

Fund size	£25.9 million
IA sector	Mixed Investme
	20-60% Shares
Base currency	Sterling
Valuation point	Noon
Launch date	23 June 2008

The fund is managed with a 0% target yield.

#### **T Income Shares**

14 January 2013 Launch price 100p Price at 28/02/19 127.66p Minimum investment £1,000 Minimum regular savings N/A 1 25% Investment management fee Initial charge 2% 1.96% Total expense ratio Year end 31 March Distribution date 31 May Structure **OEIC** SEDOL code B8YPMQ64 ISIN code GB00B8YPMQ64

T class shares are for use within the WAY IHT plans.

### E Income & Accumulation Shares

Launch date	31 December 201
Launch price	100p
E Inc price at 28/02/19	130.04p
E Acc price at 28/02/19	131.13p
Minimum investment	£1,000
Minimum regular savings	£100pm
Investment management fee	0.95%
Initial charge	2%
Total expense ratio	1.66%
Year end	31 March
Distribution date	31 May
Structure	OEIC
Inc SEDOL code	B8JGQM8
Inc ISIN code	GB00B8JGQM80
Acc SEDOL code	B87X8G9
Acc ISIN code	GB00B87X8G93

E class shares are available for direct fund investment. For information, please ring the dealing line, 01202 855856

# **WAY MA Cautious Portfolio**

An OEIC managed by **Brompton Asset Management** 

Sean Standen Fund manager



Gill Lakin CIO

## Fund manager's commentary

UK equities rose 2.27%, outperforming global equity markets, which gained 1.59% in sterling. Demand for some sterling-denominated assets rose as the perceived risk of a no-deal Brexit diminished. As a result, sterling strengthened 3.43% and 1.11% respectively against the yen and dollar. Among the WAY MA Cautious Portfolio's holdings in UK equity funds Lindsell Train UK Equity outperformed, rising 2.75%, but the other holdings lagged. The Federal Reserve's "patient" approach to monetary tightening supported riskier assets despite signs that global economic growth may slow in 2019. Safe-haven assets such as global bonds and UK government bonds, however, fell 1.67% and 0.95% respectively in sterling although sterling corporate bonds rose 0.20%. Within the portfolio, Schroder Strategic Credit and M&G UK Inflation Linked Corporate Bond outperformed, returning 1.07% and 0.57% respectively. The global bond allocation changed through purchases of Goldman Sachs Global Strategic Income Bond and a dollar-hedged Vanguard Global Short-Term Bond holding, offset by the sale of the iShares \$ Treasury Bond 1-3 Years exchange-traded fund. Goldman Sachs Yen Liquid Reserves was the worst performer, down 3.31% as the yen fell against sterling in response to investors' increased risk appetite, while GLG Japan Core Alpha, down 3.06%, was also weak. Fundsmith Equity did best, rising 4.44% as it benefitted from its holdings in US technology stocks, which rose 4.18% in sterling. Within the alternative holdings, Man GLG European Mid-Cap Equity did best, returning 0.97%. The WAY MA Cautious Portfolio rose 1.36%† in February while the sector gained 1.00%.

Financial data source: Thomson Reuters 28 February 2019. † E Inc shares

## Portfolio breakdown\*

## Cash funds

Goldman Sachs ¥ Liquid Reserves

## UK fixed income

Schroder Strategic Credit M&G UK Inflation Linked Corporate Bond

### Global fixed income

Man GLG Global Emerging Markets Debt Fidelity Global Inflation Linked Bond Legg Mason Western Asset Macro Opportunities Bond (£-hedged) iShares \$ Treasury Bond 7-10 Yrs

Vanguard Global Short-Term Bond (\$-hedged) Goldman Sachs Global Strategic Income Bond

### Alternative

BNY Mellon Absolute Return Equity Henderson UK Absolute Return/Trojan Man GLG UK Absolute Value Artemis US Absolute Return (£-hedged) F&C Real Estate Equity Long/Short Man GLG European Mid-Cap Equity Alternative

Fidelity Index UK Schroder Recovery Aberforth UK Small Companies Better Capital 2009 Liontrust Special Situations GLG Undervalued Assets Lindsell Train UK Equity

### Europe ex-UK equity

Schroder Europea Fidelity Germany Fidelity Index Europe ex UK Threadneedle European Smaller Companies

BGF Continental European

## US equity

Fidelity Index US/iShares Core S&P 500

## Japanese equity

GLG Japan CoreAlpha Lindsell Train Japanese Equity T Rowe Price Japanese Equity

#### Pacific ex-Japan equity Hermes Asia ex-Japan Equity

BlackRock Asian Growth Leaders

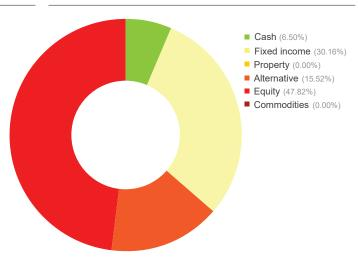
#### Emerging market equity **RWC Global Emerging Markets**

Global equity Lindsell Train Global Equity/Fundsmith Equity

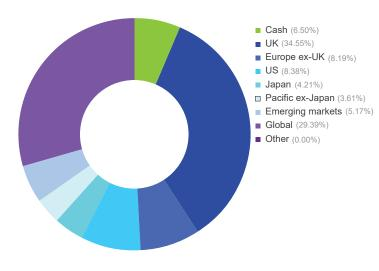
## \* excluding cash

## Please see overleaf for performance and other important information

## **Asset allocation**



## Geographic allocation





## Investment objective & policy

The objective of the Fund is to seek capital growth, achieved through investment in a portfolio of collective investment schemes, investment trusts, other transferable securities including listed securities, cash or near cash, deposits and money market instruments.

Subject to the requirements of the regulations, the portfolio will normally remain fully invested. There will, however, be no restrictions on the underlying content of the investments held, in terms of investment type, geographical or economic sector, other than those imposed by the regulations, meaning that the investment adviser has the absolute discretion to weight the portfolio towards any investment type or sector, including cash, at any time.

The Fund may also invest in unregulated collective investment schemes (where investment in such funds is consistent with the investment objective and policy of the Fund).

The portfolio will be actively managed. The use of derivatives and/or hedging transactions will be permitted in connection with the efficient portfolio management of the Fund. Borrowing will be permitted in accordance with the Regulations.

For further information including details of all share classes please visit our website at www.bromptonam.com

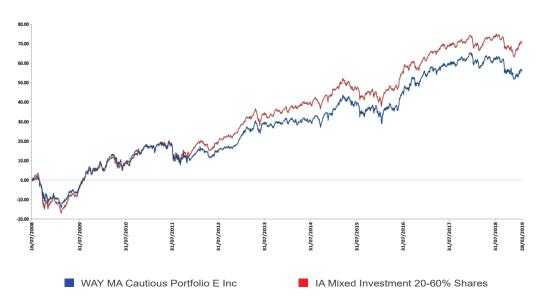
# WAY MA Cautious Portfolio (continued)

An OEIC managed by Brompton Asset Management

### Performance+

Percentage growth from 15 July 2008 to 28 February 2019††

WAY MA Cautious Portfolio E Inc\* v IA Mixed Investment 20-60% Shares



Discrete period performance (%)	Year to 28 Feb 2018	Year to 28 Feb 2017	Year to 28 Feb 2016	Year to 28 Feb 2015	Year to 28 Feb 2014
WAY MA Cautious Portfolio E Inc	-3.98	3.99	14.61	-1.98	5.61
IA Mixed Investment 20-60% Shares	-0.15	3.40	14.77	-2.94	7.24
Quartile ranking	4	2	2	2	3

Cumulative performance (%) to 28 February 2018	1 month	3 months	6 months	12 months	Since 15 Jul 2008††
WAY MA Cautious Portfolio E Inc	1.36	-0.74	-4.36	-3.98	55.43
IA Mixed Investment 20-60% Shares	1.00	1.12	-2.27	-0.15	69.85
Quartile ranking	1	4	4	4	4

\*Source: Lipper, NAV-NAV, sterling. The E Income share class launched on 31 December 2012. Performance history prior to that date is that of the B Inc share class. The backdated performance is based upon the actual returns of the B Inc share class with no alteration for differing fee levels between these share classes.

- ††The B Inc share class lauched on 23 June 2008 but was not funded until 15 July 2008.
- † Brompton took over management of the fund on 1 May 2017.

Past performance is not an indicator of future performance.

## Important information

For full details of the fund and its risks please refer to the prospectus or Key Investor Information and Supplementary Information Document, which can be found on the WAY Fund Manager's website, www.wayfunds.com. The value of assets and income generated from them may fall as well as rise. Investors are unlikely to receive income and, on disposal, may not receive all their capital back. Past performance is not an indicator of future performance.

Brompton is not authorised to give investment advice. Please obtain professional advice before making an investment decision. Issued by Brompton Asset Management LLP, which is a limited liability partnership registered in England and Wales under registered number OC349309 and is authorised and regulated by the Financial Conduct Authority. Registered office: 1 Knightsbridge Green, London, SW1X 7QA. WAY Investment Services Limited is the Sponsor and Distributor of the Fund and is an appointed representative of Investment & Tax Advisory Services who is authorised and regulated by the Financial Conduct Authority. Registered Office: 3 Cedar Park, Cobham Road, Wimborne, Dorset, BH21 7SB.