

Investment objective

The objective of the fund is to provide long-term capital growth through management of an internationally diversified portfolio of collective investment schemes. This will give exposure to cash, fixed-interest securities and equity and equity-linked investments selected from various markets worldwide encompassing a variety of economic sectors.

Key facts

Fund size	£45.8 million
IA sector	Mixed Investment
	20-60% Shares

Base currency Sterling Valuation point Noon

Launch date 9 December 1991

The fund is managed with a 0% target yield.

T Income Shares

Launch date 15 January 2013 Launch price 100p Price at 30/4/18 138.72p £10,000 Minimum investment Minimum regular savings N/A 1.3% Investment management fee Initial charge 2% Total expense ratio 2.12% Year end 31 March 31 May Distribution date Structure **Unit trust** SEDOL code B8BBGK9 ISIN code GB00B8BBGK95

T class shares are for use within the WAY IHT

E Income & Accumulation Shares

15 January 2013 Launch date Launch price 100p E Inc price at 30/4/18 141.00p E Acc price at 30/4/18 140.82p £10,000 Minimum investment Minimum regular savings £100 Investment management fee Initial charge 2% 1.82% Total expense ratio Year end 31 March Distribution date 31 May Unit trust Structure Inc SEDOL code B972001 GB00B9720012 Inc ISIN code Acc SEDOL code **B96WY44** Acc ISIN code GB00B96WY448

E class shares are available for direct fund investment. For information, please ring the dealing line, 01202 855856.

WAY Global Blue Managed Portfolio

A unit trust managed by **Brompton Asset Management**

Gill Lakin Fund manager



Sean Standen

Fund manager's commentary

Currency movements contributed to gains for global equities and bonds of 2.88% and 0.22% respectively in sterling as the pound fell 1.81% against the dollar. The pound weakened as UK inflation fell in March for the second consecutive month and figures showed a first-quarter economic growth slowdown. Investors concluded an early Bank of England base rate rise was less likely although weather-related weakness in economic data may prove transitory. UK equities outperformed, rising 6.77%. The WAY Global Blue Managed Portfolio's UK equity fund allocation increased through additions to the Schroder Recovery holding. Aberforth UK Smaller Companies was the best performer, rising 7.36% while UK smaller companies rose 5.73%. Oil prices rose 7.78% in sterling as Middle East political risks increased following US military intervention in Syria and growing expectations that President Trump would not endorse the Iran nuclear accord. Goldman Sachs India Equity gained 6.51%, outperforming the 6.04% rise in sterling for Indian equities, which shrugged off the impact of higher oil prices. Sterling hedging helped GLG Japan CoreAlpha, which returned 6.05%, outperforming the 2.50% gain for Japanese equities in sterling. Sterling hedging contributed, however, to falls for Vanguard Global Short-Term Bond and Legg Mason Western Asset Macro Opportunities Bond of 0.27% and 2.20% respectively. Within the portfolio's alternative allocation, Man GLG European Mid-Cap Equity Alternative, a daily-traded long/short equity fund, was added while Trojan, which has a multi-asset approach, was reduced. The WAY Global Blue Managed Portfolio rose 1.90%† in April while the sector rose 2.23%.

Financial data source: Thomson Reuters 30 April 2018. † E Acc shares

Portfolio breakdown*

UK fixed income

M&G UK Inflation Linked Corporate Bond Schroder Strategic Credit

Global fixed income

Vanguard Global Short-Term Bond (£-hedged) Legal & General Global Inflation Linked Bond (£-hedged)

Man GLG Global Emerging Markets Debt Legg Mason Western Asset Macro Opportunities Bond (£-hedged)

Fidelity Global Inflation Linked Bond

Alternative

F&C Real Estate Equity Long/Short Trojan

Man GLG UK Absolute Value

Man GLG European Mid-Cap Equity Alternative Smith & Williamson Enterprise

UK equity

Liontrust Special Situations Schroder Recovery Aberforth UK Small Companies Fidelity Index UK

Europe ex-UK equity

Schroder Europear Fidelity Germany

Threadneedle European Smaller Companies **BGF Continental European**

US equity

iShares S&P 500 Financials

Japanese equity

Lindsell Train Japanese Equity GLG Japan CoreAlpha (£-hedged)

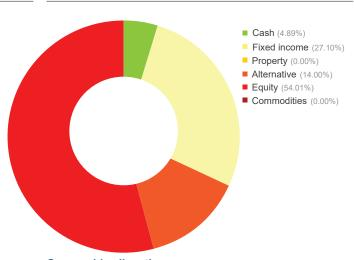
Emerging market equity

Goldman Sachs Emerging Markets Equity Goldman Sachs India Equity

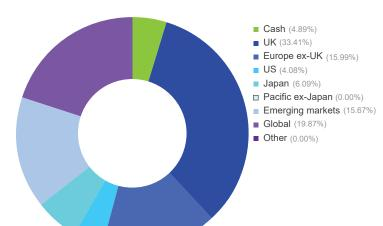
Global equity

RobecoSAM Smart Materials Fundsmith Equity

Asset allocation







Please see overleaf for performance and other important information

^{*} excluding cash and cash funds



Investment objective & policy

The objective of the fund is to provide long-term capital growth through management of an internationally diversified portfolio of collective investment schemes. This will give exposure to cash, fixed interest securities, equity and equity-linked investments selected from various markets worldwide encompassing a variety of economic sectors. The assets of the fund will be managed in such a way that the units in the fund will be qualifying investments for Individual Savings Accounts. The use of derivatives is not permitted but borrowing will be permitted on a temporary basis under the terms of the regulations. Although the fund will normally remain fully invested, the property of the fund may consist of up to 10% cash or near cash where this may be reasonably regarded as necessary in order to enable the pursuit of the fund's objective, the redemption of units and the efficient management of the fund in accordance with its objectives or other purposes which may be reasonably regarded as ancillary to the objectives of the fund.

For further information including details of all share classes please visit our website at www.bromptonam.com

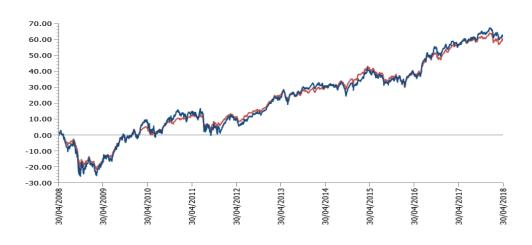
WAY Global Blue Managed Portfolio (continued)

A unit trust managed by Brompton Asset Management

Performance+

Percentage growth for 10 years to 30 April 2018

WAY Global Blue Managed Portfolio E Acc* v IA Mixed Investment 20-60% Shares



WAY Global Blue Managed Portfolio E Acc
IA Mixed Investment 20-60% Shares

Discrete period performance (%)	Year to 30 April 2018	Year to 30 April 2017	Year to 30 April 2016	Year to 30 April 2015	Year to 30 April 2014
WAY Global Blue Managed Portfolio E Acc	4.18	13.88	-1.27	6.64	5.67
IA Mixed Investment 20-60% Shares	3.02	12.78	-1.76	8.66	3.47
Quartile ranking	1	2	2	3	1

Cumulative performance (%) to 30 April 2018	1 month	3 months	6 months	12 months	10 years
WAY Global Blue Managed Portfolio E Acc	1.90	-1.45	-0.57	4.18	63.13
IA Mixed Investment 20-60% Shares	2.23	-0.93	-0.15	3.02	60.92
Quartile ranking	3	3	3	1	2

^{*}Source: Lipper, NAV-NAV, sterling. The E Accumulation share class launched on 15 January 2013. Performance history prior to that date is that of the A Acc share class. The backdated performance is based upon the actual returns of the A Acc share class with no alteration for differing fee levels between these share classes.

Important information

For full details of the fund and its risks please refer to the prospectus or Key Investor Information and Supplementary Information Document, which can be found on the Brompton Asset Management website, www.bromptonam.com. The value of assets and income generated from them may fall as well as rise. Investors are unlikely to receive income and, on disposal, may not receive all their capital back. Past performance is not an indicator of future performance.

Brompton is not authorised to give investment advice. Please obtain professional advice before making an investment decision. Issued by Brompton Asset Management LLP, which is a limited liability partnership registered in England and Wales under registered number OC349309 and is authorised and regulated by the Financial Conduct Authority. Registered office: 1 Knightsbridge Green, London, SW1X 7QA. WAY Investment Services Limited is the Sponsor and Distributor of the Fund and is an appointed representative - Introducer of WAY Fund Managers Limited is authorised corporate director of the fund and is authorised and regulated by the Financial Conduct Authority. Registered office: Cedar House, 3 Cedar Park, Cobham Road, Wimborne, Dorset BH21 7SB.

[†] Brompton took over management of the fund on 20 December 2013.

Past performance is not an indicator of future performance.